## **ECONOMIC EVALUATION UNIT**

### **WORKING PAPER SERIES**

NO. 19 MAY 1995

#### DRY LAND FARMING IN THE SEMI-ARID TROPICS OF KENYA: ACIAR PROJECT EXPERIENCE

Godfrey Lubulwa<sup>\*</sup> Benson Wafula<sup>\*\*</sup> Eric Craswell<sup>\*\*\*</sup> Ian Willett<sup>\*\*\*\*</sup> and Jeff Davis<sup>\*\*\*\*\*</sup>

Technical Editor: Keith Binnington

An earlier version of this paper was presented at a meeting on Soils Management in Eastern and Southern Africa, held at the Bellagio Study and Conference Center, Bellagio, Italy 30 January–2 February 1995

ISBN 1 86320 163 7

<sup>\*</sup> Senior Economist, Economic Evaluation Unit, Australian Centre for International Agricultural Research, Canberra.

<sup>\*\*</sup> Research Scientist, Kenya Agricultural Research Institute, Katumani, Machakos, Kenya

<sup>\*\*\*</sup> Research Program Coordinator, Land and Water Resources II, Australian Centre for International Agricultural Research, Canberra (Currently Director General of IBSRAM, Bangkok, Thailand).

<sup>\*\*\*\*</sup> Research Program Coordinator, Land and Water Resources I, Australian Centre for International Agricultural Research, Canberra.

<sup>\*\*\*\*\*</sup> Coordinator, Economic Evaluation Unit, Australian Centre for International Agricultural Research, Canberra (currently Program Manager, Rural Industry Research and Development Corporation, Canberra).

# CONTENTS

	<b>T</b> . 1		PAGE
1.	Introdu		1
	1.1	Background information	1
	1.2 1.3	The project and its objectives	2 3
	1.5	Outline of the paper	3
2.		erview of Economic Models for Estimating Welfare urns to Land Conservation Measures	4
3.		provement of Dry Land Crop and Forage Production in the i-arid Tropics	5
	3.1	Before research	5
		3.1.1 Climatic risk: before and after research	5
		3.1.2 Soil type and the crops in the farming system before and after research	7
		3.1.3 Cost of production before research	8
	3.2	After research: Kenya	10
		3.2.1 The technologies developed under projects 8326 and 8735	10
	3.3	Before and after research: Northern Territory, Australia	15
	3.4	Adoption of technologies	19
	3.5	Estimating the direct welfare benefits of the research project: key parameters	19
	4	Results	22
	4.1	Estimates of the changes in the unit	22
		costs of the different options	
	4.2	Estimates of the present values of	23
		benefits generated by the options	
	4.3	Estimates of the rate of return due	26
		to the project	
5.		pact on Scientific Knowledge and Human Capacity Building Research Project (8326/8735)	28
	5.1	The impact to knowledge	28
	5.2	Human capacity building impacts	28
6.	Conclu	ding Remarks	28
Refe	rences	29	
Appe	endix A		33

#### ABBREVIATIONS

CSIRO:	Commonwealth Scientific and Industrial Research Organisation
ACIAR:	Australian Centre for International Agricultural Research
KARI:	Kenyan Agricultural Research Institute
FAO:	Food and Agriculture Organization of the United Nations

#### 1. INTRODUCTION<sup>1</sup>

#### 1.1 Background information

The Australian Centre for International Agricultural Research (ACIAR) was established in 1982 to mobilise Australian agricultural research expertise to support the overseas development cooperation program. ACIAR commissions collaborative research projects that involve a developing country and Australian institutions and focus on high priority, agricultural problems of mutual interest. From working in the world's driest continent, Australian agriculturalists have developed a special interest and competence in dryland farming and climatic risk management. Semi-arid Kenya, along with much of sub-Saharan Africa, shares with tropical Australia the problems of high risk of crop failure due to drought, low soil fertility, and high rates of soil erosion. Consequently, in 1983, the Kenyan Government and ACIAR sponsored a workshop in Nairobi to compare and contrast the Kenyan and Australian experience in dryland farming, and plan a collaborative research project between the Kenyan Agricultural Research Institute (KARI) and the Division of Tropical Crops and Pastures of the Commonwealth Scientific and Industrial Research Organisation (CSIRO).

The scientific literature from the period 1935 to 1985 on agriculture in the semi-arid lands of Kenya deals extensively with the problems of dryland farming. Keating et al. (1992) identified the following key research themes:

- tailoring plant populations to optimise use of limited water and nitrogen resources;
- optimising planting dates to minimise the probability of plants facing water deficits;
- fertilisation;
- intercropping;
- fallowing and rotations to optimise between-season transfer of water and nitrogen;
- genotypic adaptation;
- soil surface management to minimise runoff and increase infiltration of water into soils;
- analysis of climate constraint focussing on amounts and variability of rainfall; and
- crop yield –climate modelling relating crop growth and yield to climate variables.

The past Kenyan research yielded a considerable knowledge base and some proposed solutions, the most important of which was the idea of response farming<sup>2</sup> in the Kenyan context (Stewart and Faught, 1984, Stewart and Kashasha, 1984). This and other work provided a foundation for the research that was undertaken under two projects funded by ACIAR and assessed in this paper.

- <sup>1</sup> This section is based on McCown et al (1993). We would like to acknowledge the assistance of the following scientists at KARI, Katumani who spared their time to discuss these two projects with the first author in September 1994: Dr Muthoka, Director of KARI, Katumani, S. Nguluu, B. Ikombo, L. Muhammad, S. Kitheka, and P. Audi.
  <sup>2</sup> This is a totical response to arratic climate where nitrogen fartilizer applications and plant spacings are varied.
- This is a tactical response to erratic climate where nitrogen fertiliser applications and plant spacings are varied according to predictions of the seasons. A farmer in the semi-arid tropics would be better off using this approach. However, the approach requires a high level of skill, judgement and effort on the part of each farmer (Lee, 1993).

This paper reports on the outcomes and presents an impact assessment of two joint ACIAR-CSIRO-KARI projects which were both entitled 'The improvement of dry land agriculture in the African semi-arid tropics' and whose aim was to find effective management responses and affordable technological innovations as solutions to some of the problem of dryland farming in the semi-arid tropics. The projects lasted for 10 years and were conducted in three main phases. Phase 1 was funded under ACIAR project number 8326 from 1983 to 1987 and phases 2 and 3 were funded under ACIAR project number 8735 from 1988 to 1993.

The broad goals of the projects were:

- to understand the climatic and soil-related constraints to increased crop and forage production in the semi-arid zones of eastern Kenya;
- to use this understanding to devise and test (mainly on farms) improved technologies for management of soil, water and soil fertility that might lead to reduced climatic risk and increases in production and that can be readily and profitably adopted by small scale farmers both in this region and in similar environments elsewhere in sub-Saharan Africa;
- to improve the research capability of Kenyan scientists and institutions responsible for research on agricultural land management in semi-arid regions; and
- to conduct research in Australia to support and complement the research in Kenya using facilities and expertise at CSIRO laboratories in northern Australia.

### **1.2** The project and its objectives

Phase 1 studied the farming systems practised on a range of farms in semi-arid Kenya, evaluated about 150 pasture legume species for use as ley plants, and researched a number of agronomic issues on maize, namely, planting time, water supply, nitrogen fertiliser, plant populations, and their interactions. The objectives of the research in Phase 1 were:

- to analyse the social and economic environment of production systems in the region to determine constraints to productivity—results from this research provided direction to scientists developing technological solutions in the area;
- to compare the ability of forage and grain legumes to contribute nitrogen for subsequent cereal crops; and
- to explore the use of forage legumes in rehabilitating degraded grazing lands.

Phase 2 studied climatic risk management, soil and water conservation and soil fertility. The objectives of the climatic risk sub-project were:

• to verify predictions of maize yield by the modified version of the CERES-Maize model using weather, soil management and production data from farms;

- to analyse the climatic risk to maize production within the project area under both existing and experimentally promising management practices;
- to critically evaluate the feasibility of response farming; and
- to explore the use of the calibrated maize model for maize yield forecasting in the project area.

Using the model, estimates of the long-term probabilities of success of various management strategies were produced. During this phase soil fertility also received attention.

The objectives of the soil and water conservation sub-project were:

- to evaluate the technical and economic feasibility of innovative agronomic practices that improve water and soil conservation; and
- to improve the methods for predicting runoff and soil erosion in this climatic zone.

Adapted forage legumes formed an important part of a novel pitting system developed to rehabilitate and protect eroded grazing lands. Farmers' perceptions of and attitudes towards risk were studied to provide the understanding required to address issues related to adoption of technology.

The objective of the soil fertility sub-project was to compare the nitrogen contribution to subsequent maize crops from adapted forage and alley-crop legumes with that from the existing grain legumes.

Phase 3 of the project allowed the integration of results of research in both space and time. Risk analyses were done on the effects of various crop management options using climatic data from a large number of stations in Machakos and Kitui districts in Kenya. The effects of a 'fertiliser-augmented soil enrichment' strategy devised to help farmers escape from the poverty trap were examined.

ACIAR projects 8326 and 8735 aimed at improving dry land crop and forage production in the semi-arid tropics by increasing the knowledge of sustainable dry land cropping and by increasing the research capacity of Kenyan scientists to select, evaluate and test new technologies for use by smallholders in semi-arid Kenya and the rest of semi-arid sub-Saharan Africa.

The project had three main economic impacts:

- the direct welfare impacts: the emphasis here is on whether the project has made a difference to farmers in the countries where the research was undertaken (Kenya and Australia) the analysis is based on the five technologies advanced under the project and the impact of these technologies on producers of maize, sorghum, food legumes and livestock in Kenya and Australia;
- the impact on scientific knowledge of dry land farming, and therefore potential contribution to future research on improved technologies; and
- the impacts on human capacity building: that is, training of research scientists and equipping them with the tools, and enhanced capacity to research and develop solutions relevant to dry land agriculture in the semi-arid tropics.

#### **1.3** Outline of the paper

The rest of the paper covers the following: section 2 discusses the approach adopted in estimating the impact of the project on producers and consumer welfare. Section 3 discusses the impacts of projects 8326 and 8735 on farmers and producers in Kenya, Australia and the rest of the world with the emphasis placed on the impact arising from changes in the cost of producing maize, sorghum, beef and milk. Section 3 concludes with a discussion of the internal rates of return and the net present values of welfare effects of the project. Section 4 discusses the scientific and human capital impacts of the two projects. Section 5 makes some concluding remarks.

#### 2. AN OVERVIEW OF ECONOMIC MODELS FOR ESTIMATING WELFARE RETURNS TO LAND CONSERVATION MEASURES

ACIAR projects 8326 and 8735 adopted a farming-systems approach to research on the problems of semiarid eastern Kenya. There are two possible approaches to estimating direct welfare gains of a project with a farming-system orientation:

- a linear programming approach model; and
- an approach using a set of separate, or single industry, partial, equilibrium models.

The information requirements of each of these approaches is different, with the first approach being the most demanding, and the second approach requiring less information.

A linear programming approach requires first, specifying a smallholder's objective function. The objective function is usually the maximisation of net revenue where net revenue is equal to gross revenue from farm crop and livestock production less crop losses, seed stock and home consumption less the costs of production (fertilisers, seed, labour, feedstuffs for livestock and veterinary services). Second, it is necessary to construct and parameterise the constraints facing the smallholder. Constraints include labour availability, land availability and the requirement that production must meet minimum family food needs. A recent example of this approach to a problem, similar to that addressed in projects 8326 and 8735, is the approach used by Day and Aillery (1988) when estimating farm-level impacts of alternative ways of coping with soil and water limitations in Mali.

This paper uses the second approach. It uses a set of separate single sector, or single industry, partialequilibrium models to estimate the impact of research on the producers and consumers of maize, sorghum, beef and milk. This approach uses standard research evaluation models developed by Davis et al. (1987). The technologies that ACIAR projects 8326 and 8735 developed were on-farm technologies. Thus a key aspect of this approach is the estimation of the change in cost produced by the research. Then, this cost change, together with price information, production levels and elasticities of demand and supply, is used to estimate the change in the welfare of producers and consumers affected by the research project.

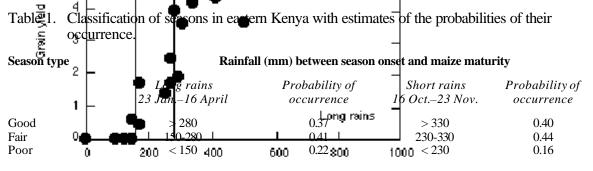
The second approach could incorporate a Bayesian decision-theory approach which begins with a prior probability distribution, estimated from historical data, of outcomes from a yield-influencing action. These probabilities are revised in the light of new information. The new information is often generated using a set of simulation models. An example of this approach is McCown et al. (1990), who used a Bayesian decision-theory approach to compare the efficacy of two seasonal rainfall predictors in reducing uncertainty and to compare the economic performance of various input allocation strategies of smallholders in Kenya.

#### 3. THE IMPROVEMENT OF DRY LAND CROP AND FORAGE PRODUCTION IN THE SEMI-ARID TROPICS

#### 3.1 **Before research**

#### 3.1.1 Climatic risk: before and after research

Crops are generally produced in the semi-arid tropics under rain-fed conditions on soils of low fertility. Potential yields are generally low in this zone and the high yield variability is strongly tied to climatic factors (Carberry and Abrecht, 1990). This paper uses the season types developed by McCown et al. (1990), to characterise climatic risk in the semi-arid tropics in Ker Cown et al. (1990) classify seasons in eastern Kenya into good, fair and poor based on rainfall data from the Katumani Research Station, near Machakos for 1957-1988. These seasons are characterised as sown in Table 1:



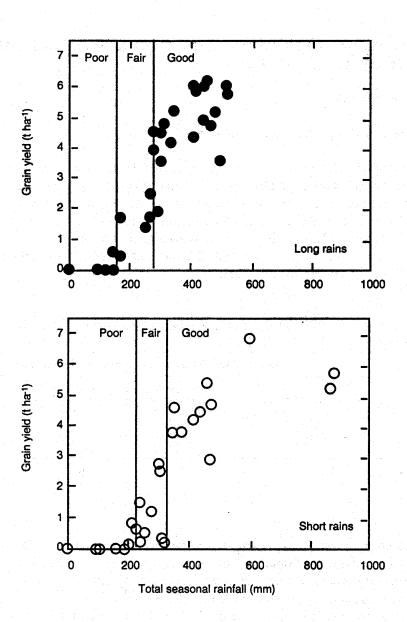
Source: McCown et al (1990).

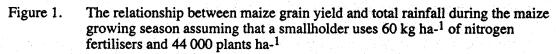
The smallholder in eastern Kenya is exposed to the risk of unreliable rainfall. The season type depends also on the onset of rainfall. Thus a good season is associated with early onset of rainfall, where early onset is the earliest date of receipt of 40 mm of rain in 8 days. For the long rains, early onset is set at 23 January while for the short rains it is 16 October Similarly a poor season is associated with late onset of rain—19 March for the long frains and 3 November for the short rains. These season types and the corresponding probability of occurrence4cannot be changed by research. Research is intended to assist smallholders optimise crop and livestock yields given the immutable nature of the region's climatic risks.

Figure 1 shows these season types superimposed on a plot of yields for a smallholder using 60 kg nitrogen fertiliser per ha and plant populations of 44 000 per ha. The plots of yields are simulated using the rainfall data, soil fertility, and assumptions about soil management. Most smallholders in eastern Kenya do not use fertilisers and so the yields for carpoor smallholders would be tower that those in shown in Figure 1. The aim of the project was to devise reader that devise methods and technological innovations to increase smallholder yields in the semi-arid tropics. 200 400 600 800 1000

Total seasonal rainfall (mm)

О





Source: McCown et al (1990).

#### 3.1.2 Soil type and the crops in the farming system before and after research

#### Soil type

In two ACIAR projects (8326 and 8735) seven locations in the semi-arid zone of eastern Kenya were studied. The experiments were on two types of soils; the chromic luvisol and the deep acrisols which are representative of the soils in the region. The estimated distribution of the different soil types in the seven sites is as shown in Table 2:

Table 2. The estimated distribution of different soil types in the semi-arid zones of eastern

Kenya.

;

Site	Agro-climatic zone	Zonal descriptions <sup>d</sup>	Percent of soil that is chromic luvisol (shallow sandy soil)	Percent of soil that is deep acrisol (deep clay soil)
Iveti	LH2	Lower Highlands with altitude greater than 1800 m, mean annual	20 <sup>a</sup>	80 <sup>a</sup>
		rainfall > 1100 mm, humid.		
Kitui	UM4	Upper Midlands with	29 <sup>b</sup>	71 <sup>b</sup>
		altitude 1300-1800 m, mean annual rainfall 650-800 mm, semi-arid.		
Katumani	UM4	ditto	29 <sup>b</sup>	71 <sup>b</sup>
Makueni	LM4	Lower Midlands with	75 <sup>c</sup>	25 <sup>c</sup>
		altitude 800-1300 m, mean annual rainfall 650-800 mm, semi-arid.		
Zombe	LM5	Lower Midlands with	75 <sup>c</sup>	25 <sup>c</sup>
		altitude 800-1300 m, mean annual rainfall 500-650 mm, semi-arid.		
Makindu	LM5	ditto	75 <sup>c</sup>	25 <sup>c</sup>
Konza	UM6	Upper Midlands with	25 <sup>a</sup>	75 <sup>a</sup>
		altitude 1300-1800 m, mean annual rainfall < 500 mm, arid.	an a	

Source: a: Dr Nguluu and Dr Ikombo (Soil chemists, Kenya Agricultural Research Institute, Katumani, personal communication, September 1994).

b: Gicheru and Ita (1987). c: Muchera (1975).

c: d:

Audi (1992) based on Jaetzold and Schmidt (1983).

#### Crops in the farming system before and after research

Ockwell et al. (1991) notes the following commodities in the farming system in eastern Kenya: maize, sorghum, millet cowpea, pigeon pea, beans, and livestock (oxen, cattle, goats and sheep). This paper focuses on four commodities in this farming system, namely:

- maize, which is the main crop in the zone;
- sorghum;
- beef and buffalo meat; and
- milk.

In Africa, Kenya is one of the top two producers and consumers of maize (FAO, 1994). The technologies developed by projects 8326 and 8735 focused on the semi-arid tropics. Thus these technologies may not be applicable to other climatic zones. Most of the production of maize, sorghum, beef and milk in Kenya falls in seasonally dry, semi-arid and arid agro climatic zones. Even though the project focussed on Machakos and Kitui districts, the technologies developed under the two projects are applicable to production of the four commodities in other districts of Kenya, according to estimates from ACIAR's Economic Evaluation Unit database that were originally obtained from Oram (International Food Policy Research Institute, personal communication, 1986).

Whether a smallholder adopts a technology or not depends, among other things, on whether the new technology reduces the smallholder's costs of producing crops and livestock favourably. Thus the next subsection discusses the before-research costs of producing maize, sorghum, beef and milk in semi-arid eastern Kenya.

#### 3.1.3 Cost of production before research

The production of maize, sorghum, beef and milk before research is characterised by :

- smallholders use well adapted cultivars of maize and sorghum (Keating et al. 1994);
- very few smallholders use nitrogen fertilisers (McCown and Keating, 1992);
- while boma manure (farm yard manure) is available to smallholders, most of the smallholders apply the manure inefficiently (Probert et al. 1992);
- most smallholders use maize stover and other biomass from crop residues to feed livestock (Okwach et al. 1992);
- the practice of mulching and using crop residues to reduce runoff of top soil and for soil conservation purposes is not common because it conflicts with the demand for the same biomass for use as livestock feed (Okwach et al. 1992); and
- significant portions of grazing land is degraded as a result of severe overgrazing and increased pressure from both humans and livestock (Simiyu et al. 1992).

These practices increase production costs in the semi-arid region of Kenya. The remaining part of this section discusses the cost items incurred by smallholders and discusses the estimation of the unit cost of production for the four commodities assumed to be produced on the farm.

Seeds

Keating and Craswell (1990) note that

'On the basis of trial results obtained under well-fertilised conditions on research stations, researchers in Kenya and other semi-arid regions had been arguing for years that local farmers had been planting their maize plants too far apart. Kenyan subsistence farmers had not been eager to increase their plant populations, and they apparently have been following the correct strategy for the nitrogen deficient conditions occurring in many of their fields.'

This observation is based on Watiki and Keating's unpublished data at Katumani which indicate that when nitrogen fertiliser inputs are zero as was the case before research in Machakos and Kitui Districts in Kenya, then grain yields are maximised at plant populations of about 3 to 3.7 plants per square metre compared to about 6 plants per square metre when nitrogen fertiliser inputs are 120 kg/ha (Keating, 1989). Seed costs vary with plant population. A smallholder plants 2 seeds each weighing about 0.32 grams at each planting position prior to thinning to a single plant (Probert et al. undated). The seed costs before research do not vary by agro-climatic zone.

#### Nitrogen fertilisers

Before research, it is assumed that smallholders do not use nitrogen fertilisers in the production of maize and sorghum. Thus the cost of fertiliser to the smallholder is zero for both the materials and the labour costs of applying fertilisers.

#### Boma manure

The main cost associated with boma manure is the labour for extracting the manure from the boma, and transporting it to the field. The manure is carried from the boma to the crop land by ox-cart or wheelbarrow during August or September each year in the dry season and deposited in heaps before being spread and ploughed in (Lee, 1993). Kiome and Stocking (1993), estimate that in Kenya the labour costs associated with manure are about 420 Kenya shillings per ha annually.

#### Other costs

Planting, weeding and terracing costs per hectare before research are based on estimates by Kiome and Stocking (1993) for farms in Machanga in semi-arid Kenya. These costs are:

- planting requires about 23 person-days per ha at an annual cost per hectare of 690 Kenya shillings (KShs);
- first weeding requires 63 person-days per ha at an annual cost of KShs 1890/ha;
- second weeding requires 53 person-days per ha at an annual cost of KShs 1590/ha;
- harvesting requires 29 person-days per ha at an annual cost of KShs 870/ha; and
- terracing tasks use up 125 person-days/ha at an annual cost of KShs 3750/ha.

However, these costs do not change after research. *Yields before research* 

Farming in semi-arid environments, where rainfall is unreliable, is risky. Inevitably there will be some seasons where rainfall is inadequate to obtain reasonable crop yields no matter what the farmer might have done. However, where soil fertility is low, or has been allowed to decline under cropping systems without adequate replacement of the nutrients being removed, poor yields are obtained even in good seasons. This problem confronts most farmers in semi-arid eastern Kenya (McCown et al. 1993). The yields of maize and sorghum in a fair season before research are from Jaetzold and Schmidt (1983). The livestock sector yields in a fair season before research are from Jaetzold and Schmidt (1983). The livestock sector yields in a fair season before research are from Jaetzold and Schmidt (1983).

The unit cost of production per tonne is given by the total cost of production per hectare divided by the expected yield. Table 3 and Table 4 summarises the before research cost of production of maize and sorghum respectively. The two tables contain four options A, B, C, D, which relate to the technologies developed under the two projects. Option A relates to well adapted cultivars. As indicated earlier, the before and after research situation with respect to cultivars was the same. Option B relate to the use of well adapted cultivars but without early planting. Before research, option A and option B are identical in terms of costs of production. Option C relate to the sub-optimal use of boma-manure before research. Option D describes the costs of production with some intercropping before research in Machakos. Finally option E relates to the before research situation where farmers in Machakos were using sub-optimal plant spacing, and did not use enough nitrogen and phosphorus fertilisers. Thus in Table 3 and Table 4, the cost of fertilisers under Option E is zero. This changes after research.

#### Costs of producing livestock

The most important cost in the production of livestock is the cost of fodder. Kiome and Stocking (1993) estimated the price for fodder at KShs 0.02 per kg. This economic evaluation includes a cost item for reclaiming degraded grazing lands. In the before-research situation, smallholders do not devote any resources to the reclamation of degraded grazing lands. The cost of fodder and the cost of reclamation of degraded lands change as a result of research.

In addition to these costs the smallholder incurs costs for herdsmen to care for the livestock, for veterinary services and treatment of the livestock. These costs are based on estimates in Itty et al. (1987). The last two columns of Table 4 summarise the costs of producing beef and milk before research. Costs are estimated assuming that farmers do not use Katumani pits before research. The after research costs incorporate the introduction of adoption pits in the Machakos livestock production system. Option F thus relates to Katumani pits and their use in the production of beef (option F1) and of milk (option F2).

#### 3.2 After research: Kenya

#### 3.2.1 The technologies developed under projects 8326 and 8735

McCown et al. (1993) indicate that ACIAR projects 8326 and 8735 developed or improved the following technologies:

• Well adapted cultivars

# Table 3.The before research costs of producing maize in Machakos, Kenya, under selected<br/>technologies developed in projects 8326 and 8735.

Sandalan			Maize OPTION A Aadpted cultivators	Maize OPTION B Option A+ no early planting	Maize OPTION C Option B+ sub-optimal use of boma manure	Maize OPTION D Option C+ some inter- cropping with with nitrogen fixing legumes	Maize OPTION E Option D+ sub-optimal plant spacing, use of n-p fertilizer mulch, excess biomass	
Seeds/ha	a a(a)	a <b>a</b> (b)			**		**	
LH2(c)	0.8(a)	$0.2^{(b)}$	\$2.67	\$2.67	\$2.67	\$2.67	\$2.67	
UM4(c)	0.71(a)	0.29(b)	\$2.67	\$2.67	\$2.67	\$2.67	\$2.67	
LM4(c) LM5(c)	0.25(a) 0.25(a)	0.75 <sup>(b)</sup> 0.75 <sup>(b)</sup>	\$2.67	\$2.67	\$2.67	\$2.67	\$2.67	
UM6(c)	0.25(a) 0.75(a)	0.75(b) 0.25(b)	\$2.67	\$2.67	\$2.67	\$2.67	\$2.67	
	0.75(4)	0.25(0)	\$2.67	\$2.67	\$2.67	\$2.67	\$2.67	
Fertilisers/ha LH2(c)	0.8(a)	0.2 <sup>(b)</sup>	\$0	\$0.00	\$0.00	\$0.00	\$0.00	
UM4(c)	0.3(a) 0.71(a)	0.2(b)	\$0 \$0	\$0.00 \$0.00	\$0.00 \$0.00	\$0.00	\$0.00 \$0.00	
LM4(c)	$0.71^{(a)}$ $0.25^{(a)}$	0.29 <sup>(b)</sup>	\$0 \$0	\$0.00 \$0.00	\$0.00	\$0.00	\$0.00	
LM5(c)	0.25(a)	0.75 <sup>(b)</sup>	\$0 \$0	\$0.00 \$0.00	\$0.00	\$0.00	\$0.00	
UM6(c)	0.75(a)	0.25 <sup>(b)</sup>	\$0 \$0	\$0.00	\$0.00	\$0.00	\$0.00	
Labour (1st fertiliser app		0.20	ψŬ	\$0	\$0.00	\$0.00		\$0.00
Labour (2nd fertiliser app			\$0	\$0.00	\$0.00	\$0.00	\$0.00	<b>\$0.00</b>
Boma manure-labour	jiicution), iiu		\$12	\$12.00	\$12.00	\$18.00	\$14.40	
Planting labour/ha			\$20	\$19.71	\$19.71	\$19.71	\$19.71	
1st Weeding labour/ha			\$45	\$45.43	\$45.71	\$45.71	\$45.71	
2nd Weeding labour/ha			\$45	\$45.43	\$45.43	\$45.43	\$45.43	
Harvesting/ha			\$25	\$24.86	\$35.30	\$45.89	\$47.98	
Fanya juu terracing cost/	ha		\$42	\$42	\$42	\$42	\$42	
1st pesticide application			\$0	\$0.00	\$0.00	\$0.00	\$0.00	
1st pesticide application			\$0	\$0.00	\$0.00	\$0.00	\$0.00	
Total cost/ ha								
LH2(c)	0.8(a)	0.2 <sup>(b)</sup>	\$192	\$192	\$202	\$219	\$217	
UM4(c)	0.71(a)	0.29 <sup>(b)</sup>	\$192	\$192	\$202	\$219	\$217	
LM4(c)	0.25 <sup>(a)</sup>	0.75 <sup>(b)</sup>	\$192	\$192	\$202	\$219	\$217	
LM5(c)	0.25(a)	0.75(b)	\$192	\$192	\$202	\$219	\$217	
UM6(c)	0.75 <sup>(a)</sup>	0.25 <sup>(b)</sup>	\$192	\$192	\$202	\$219	\$217	
Yield mt per ha								
Good crop			1.46	1.46	2.07	2.69	2.81	
Fair crop			0.97	0.97	1.38	1.79	1.87	
Poor crop			0.39	0.39	0.55	0.72	0.75	
Probability of season typ	e		0.07	0.05	0.07	0.07	0.07	
Good season			0.37	0.37	0.37	0.37	0.37	
Fair season			0.42	0.42	0.42	0.42	0.42	
Poor season			0.21	0.21	0.21	0.21	0.21	
Expected output/ ha	a as food on m	ulah	1.03	1.03	1.46	1.90	1.98	
Output of biomass for use Unit cost of maize before		ulch	1.83	1.83	1.83	1.83	1.83	
LH2(c)	0.8(a)	0.2 <sup>(b)</sup>	\$197	\$187	\$139	\$115	\$110	
UM4(c)	0.8(a) 0.71(a)	0.2(b) 0.29(b)	\$187 \$187	\$187 \$187	\$139 \$139	\$115 \$115	\$110 \$110	
LM4(c)	0.71(a) 0.25(a)	0.29 <sup>(b)</sup>	\$187	\$187	\$139	\$115	\$110 \$110	
LM4(c) LM5(c)	0.25 <sup>(a)</sup>	0.75(b)	\$187	\$187	\$139	\$115	\$110	
UM6(c)	0.23 <sup>(a)</sup>	0.75(b)	\$187	\$187	\$139	\$115	\$110	
Average unit cost—be			\$187	\$187 \$187	\$139	\$115 \$115	\$110 \$110	
interase unit cost—Del	iore research	•	ψ107	ψ107	ψισγ	ψιισ	ψΙΙΟ	

This is percentage of soil in a given zone which is chromic luvisols (clay loam). a:

This is percentage of soil in a given zone which is acrisol (sandy loam). For a brief description of the different zones see Table 2. b:

C:

# Table 4. The before research costs of producing sorghum, beef and milk under selected<br/>technologies developed in projects 8326 and 8735, in Kenya.

			<b>Sorghum</b> OPTION A Adapted cultivars	Sorghum OPTION B Option A + no early planting	Sorghum OPTION C Option B + sub-optimal use of boma manure	Sorghum OPTION D Option C+ some inter- cropping with nitrogen- fixing legumes	Sorghum OPTION E Option D + sub-optimal plant spacing, sub-optimal use of n-p fertiliser, mulch excess biomass	Beef OPTION F1 F1= Option F without Katumani pits in the production of beef	Milk OPTION F2 E F2= Option E without Katumani pits in the production of milk
Seeds/ha									
LH2 <sup>(c)</sup>	$0.8^{(a)}$	0.2 <sup>(b)</sup>	\$2.51	\$2.51	\$2.51	\$2.51	\$2.51		
UM4 <sup>(c)</sup>	0.71 <sup>(a)</sup>	0.29 <sup>(b)</sup>	\$2.51	\$2.51	\$2.51	\$2.51	\$2.51		
LM4(c)	$0.25^{(a)}$	$0.75^{(b)}$	\$2.51	\$2.51	\$2.51	\$2.51	\$2.51		
LM5 <sup>(c)</sup>	$0.25^{(a)}$	$0.75^{(b)}$	\$2.51	\$2.51	\$2.51	\$2.51	\$2.51		
UM6 <sup>(c)</sup>	0.75 <sup>(a)</sup>	$0.25^{(b)}$	\$2.51	\$2.51	\$2.51	\$2.51	\$2.51		
Fertilisers/ha	$O_{\alpha}O(a)$	o a(b)	0	¢0.00	¢0.00	¢0.00	¢0,00		
LH2 <sup>(c)</sup> UM4 <sup>(c)</sup>	0.8 <sup>(a)</sup> 0.71 <sup>(a)</sup>	0.2 <sup>(b)</sup> 0.29 <sup>(b)</sup>	0 0	\$0.00 \$0.00	\$0.00 \$0.00	\$0.00 \$0.00	\$0.00 \$0.00		
LM4 <sup>(c)</sup>	$0.71^{(a)}$ $0.25^{(a)}$	0.29 <sup>(b)</sup>	0	\$0.00 \$0.00	\$0.00 \$0.00	\$0.00 \$0.00	\$0.00 \$0.00		
LM4(c) LM5 <sup>(c)</sup>	$0.25^{(a)}$ $0.25^{(a)}$	0.75 <sup>(b)</sup>	0	\$0.00 \$0.00	\$0.00 \$0.00	\$0.00 \$0.00	\$0.00 \$0.00		
$UM6^{(c)}$	$0.23^{(a)}$ $0.75^{(a)}$	0.75 <sup>(b)</sup>	0	\$0.00 \$0.00	\$0.00 \$0.00	\$0.00 \$0.00	\$0.00 \$0.00		
Labour (1st ferti			0	\$0.00	\$0.00	\$0.00 \$0.00	\$0.00		
Labour (2nd fer			0	\$0.00 0	\$0.00	\$0.00	\$0.00	\$0.00	
Boma manure-la	11	<i>cution), m</i>	\$12	\$12.00	\$12.00	\$24.00	\$24.00	<i><b>Q</b></i> <b>0100</b>	
Planting labour/			\$20	\$20	\$20	\$20	\$20		
1st Weeding lab			\$46	\$45.71	\$45.71	\$45.71	\$45.71		
2nd Weeding lab			\$37	\$37.14	\$45.43	\$45.43	\$45.43		
Harvesting/ha			\$25	\$24.86	\$35.30	\$45.89	\$50.09		
Fanya juu terrac	ing cost/ha	ı	\$42	\$41.52	\$41.52	\$41.52	\$41.52		
1st pesticide app	plication			\$0	\$0.00	\$0.00	\$0.00	\$0.00	
1st pesticide app	plication	a storior)	/onimol/wa	\$0	\$0.00	\$0.00	\$0.00	\$0.00	¢07
Cost of fodd			ammai/ ye			na	na	na\$87	\$87
Cost of reclaimi				na	na	na	na	\$0 \$2	\$0 #2
Herdsmen costs/				na	na	na	na	\$3	\$3
Veterinary servi					na	na	na	\$13	\$13
Treatment drugs	s costs / ani	imai/ year	/h o	na /h.a	na /ha	na /h.a	na /ho	\$3	\$3
Total cost LH2 <sup>(c)</sup>	0.8 <sup>(a)</sup>	0.2 <sup>(b)</sup>	/ha \$183	/ha \$183	/ha \$202	/ha \$225	/ha \$229	/animal/year \$106	/animal/year \$106
$UM4^{(c)}$	$0.3^{(a)}$ $0.71^{(a)}$	0.2 <sup>(b)</sup>	\$183	\$183	\$202 \$202	\$223 \$225	\$229 \$229	\$106 \$106	\$106 \$106
LM4 <sup>(c)</sup>	$0.25^{(a)}$	0.29 <sup>(b)</sup>	\$183	\$183	\$202 \$202	\$225 \$225	\$229	\$100 \$106	\$106
LM4 <sup>(c)</sup>	$0.25^{(a)}$	0.75 <sup>(b)</sup>	\$183	\$183	\$202	\$225	\$229	\$106	\$106
UM6 <sup>(c)</sup>	0.75 <sup>(a)</sup>	0.25 <sup>(b)</sup>	\$183	\$183	\$202	\$225	\$229	\$106	\$106
Yield	0170	0120	<i><i><i>q</i></i><b>1</b>00</i>	<i>Q</i> 100	mt/ha	mt/ha	mt/ha	mt/herd	mt/herd
Good cro	р		1.46	1.46	2.07	2.69	2.93	0.41	0.30
Fair crop	Ľ		0.97	0.97	1.38	1.79	1.95	0.27	0.20
Poor crop	)		0.39	0.39	0.55	0.72	0.78	0.14	0.10
Probability of s	eason type								
Good seas	son		0.37	0.37	0.37	0.37	0.37	0.37	0.37
Fair sease	on		0.42	0.42	0.42	0.42	0.42	0.41	0.41
Poor seas			0.21	0.21	0.21	0.21	0.21	0.21	0.21
Expected output			1.03	1.03	1.46	1.90	2.07	0.29	0.21
Unit cost per to		a - (1.)	<b>.</b> ·		<b></b>	<b></b>			* * * *
LH2 <sup>(c)</sup>	$0.8^{(a)}$	$0.2^{(b)}$	\$179	\$179	\$139	\$119	\$111	\$365	\$492
$UM4^{(c)}$	$0.71^{(a)}$	$0.29^{(b)}$	\$179	\$179	\$139	\$119	\$111	\$365	\$492
LM4(c)	0.25(a)	0.75(b)	\$179	\$179	\$139	\$119	\$111	\$365	\$492
LM5 <sup>(c)</sup>	$0.25^{(a)}$	$0.75^{(b)}$	\$179	\$179	\$139	\$119	\$111	\$365	\$492
UM6 <sup>(c)</sup>	0.75 <sup>(a)</sup>	0.25 <sup>(b)</sup>	\$179	\$179	\$139	\$119	\$111	\$365	\$492

#### Average unit cost—before \$179 \$179 \$139 \$119 \$111 \$365 \$492

<sup>a</sup>This is percentage of soil in a given zone which is chromic luvisols (clay loam) <sup>b</sup>This is percentage of soil in a given zone which is acrisol (sandy loam) <sup>c</sup>For a brief description of the different zones see Table 2

The project demonstrated that the locally bred maize cultivar, Katumani Composite B is well adapted to the rainfall regime in eastern Kenya. There is no change in the cost of production after research as a result of introducing new cultivars.

#### • Early planting

Research under the ACIAR projects showed how important it is to plant as soon as possible after the rains start. Delaying planting by even a few days at the start of the rainy season can greatly reduce the final yields. This technology changes the yields (Lee, 1993 and Appendix 5 of McCown et al. [1993]) and thus the unit costs of producing grains and livestock.

#### • Use of boma manure

Boma manure provides nutrients and improves the soil structure by supplying organic matter. Project scientists showed that the manure being carted to the croplands is of poor quality—it is mixed with a lot of soil that is dug out of the boma along with the manure. Nitrogen, phosphorus and potassium levels in manure were only about one third of those expected in fresh cattle manure. Furthermore, farmers tended to put manure only on those parts of their farms that were close to the boma at the expense of the more distant parts of the farms, and the manure was applied in sub-optimal quantities (Lee, 1993, Probert et al. 1992). The projects provided information leading to more effective utilisation of boma manure by smallholders.

The optimal utilisation of boma manure leads to an increase in the labour costs of applying manure. In addition, the yields increase and this leads to a decrease in the unit cost of production of grains and livestock incurred by smallholders.

### • The use of nitrogen-fixing legumes in the cropping rotation

The projects demonstrated that on nitrogen-depleted soils, including cowpeas and pigeon peas in the crop rotation, results in an increase in the amount of nitrogen in the soil profile and an increase in the yield of grain crops planted after the nitrogen fixing legumes (Simpson et al. 1992). This assessment does not include the additional output that farmers get from the crop of a legume. This is because the yield changes attributed in this assessment to the use of nitrogen-fixing legumes are higher than those achievable on the farmer's plots. As Lee (1993) notes:

'The experiments did not include intercropping the maize and legumes, which is the usual practice in the region. However studies from elsewhere suggest that residual effects from intercropped legumes will be less than those obtained from legume crops alone.'

Including the output of legumes, given that the experimental results used for the main crops are higher than achievable by farmers, would have exaggerated the benefits from the project.

### • The use of nitrogen fertilisers with optimal plant populations

The projects demonstrated that on nitrogen-impoverished soils, typical of soils in semi-arid eastern Kenya, substantial economic benefits could be obtained from using modest amounts of fertilisers. The projects also demonstrated that optimum plant populations vary with the soil nitrogen supply (Keating et al. 1994).

This technology leads to increases in seed costs and fertiliser costs and the labour cost of applying the fertilisers. The yields also increase by enough to lead to a unit-cost saving despite the increase in total cost.

### • Mulching to minimise runoff and maximise efficient rain-water use

Farmers in eastern Kenya have no tradition of retaining crop residues for mulching because the residues are valuable as livestock feed. Thus there is a conflict between using maize stover as animal feed and as mulch to protect the croplands. The project demonstrated that mulch had the effect of collecting and retaining water on the surface, thereby increasing infiltration, and reducing runoff and **e**ducing the velocity of the runoff and its power to erode soil (Okwach et al. 1992).

#### • The Katumani pitting technique

The projects developed a pitting system to suit eroded grazing lands (Simuyu et al. 1992). Lee(1993) describes this technique in the following words:

'Researchers formed small micro catchments on the sloping eroded land, approximately 2 square metres in area, by digging a crescent-shaped trench along the lower boundary. They heaped the soil from this trench onto the low side to form a loose retaining wall. This wall retained water within the micro catchment. Most of the land in the micro catchment remained undisturbed, so that during storms much of the rain-water would be trapped in the trench. They then planted in each micro catchment a mixture of forage legumes. Excellent pastures have been re-established after protection from grazing for only two seasons. The cost of construction was about Kshs 4400 per hectare, but most of these costs could be recovered by planting cowpea and pigeon pea. These pits are a one-off rehabilitation of the grazing lands.'

The Katumani pits lead to an increase in the supply of livestock feed and reduce the demand for crop residues as livestock feedstuff. This in turn is likely to increase the probability that smallholders will use some of the biomass from crop residues for soil conservation purposes as mulch.

The economic evaluation of the two projects covers the following seven options:

- option A is the adoption of well adapted cultivars;
- option B is the combination of Option A and the adoption of early planting practices;
- option C is a combination of Option C and the optimal use of boma manure;
- option D is the combination of Option C and the practice of intercropping with nitrogen fixing legumes;
- option E is the combination of option D with optimal plant spacing, the optimal use of nitrogen and phosphorus fertilisers and mulching excess biomass to reduce soil runoff;
- option F1 is the combination of option E with the use of Katumani pits in the production of beef; and

• option F2 is the combination of option E with Katumani pits in the production of milk.

Options A, B, and C are non cash using low risk technologies with high probabilities of adoption by the smallholder (Ockwell et al. 1991). Options D, E, F1 and F2 include technologies which are cash-using and high risk.

#### Response farming

The projects developed a scheme to forecast the potential of the pending season, using rules based on time of season onset and early cumulative rainfall. This scheme provides tactical responses to better match plant populations and fertiliser inputs with seasonal potential. The technology is not included in the assessment of the projects because the projects did not establish its potential impact. For example Wafula et al. (1992) conclude that:

'Adjustment of the nitrogen input levels and plant populations to better match the seasonal potential is a logical response with a sound biological basis. How much value to place on the forecast is more difficult to assess.'

Table 5 summarises estimates of the farm level costs of producing maize after the adoption of different technologies developed under projects PN8326 and PN8735. Similarly Table 6 summarises estimates of the farm level costs of producing sorghum, beef and milk after the adoption of different technologies developed under projects PN8326 and PN8735.

#### 3.3 Before and after research: Northern Territory, Australia

In 1978 research began to test a system of cropping, suitable for the 'Top End' of the Northern Territory, with the following features (see McCown et al, 1993):

- a self-regenerating legume ley pasture of 1-3 years duration grown in rotation with maize or sorghum;
- cattle graze native grass pastures during the green season and leys plus crop residues in the dry season;
- crops are planted directly into the pasture which is chemically killed shortly before planting;
- the pasture legume sward which volunteers from hard seed is allowed to form an under storey in the crop; and
- after 1 year of cropping, the pasture is allowed to regenerate.

Table 5.	The after research costs of producing maize in Machakos under selected technologies
	developed in projects 8326 and 8735.

AFTER RESEARCH	\$/ha	\$/ha	<b>\$/ha</b>	<b>\$/ha</b>	<b>\$/ha</b>
	Kenya	Kenya	Kenya	Kenya	Kenya
	Maize	Maize	Maize	Maize	Maize
	OPTION A	OPTION B	OPTION C	OPTION D	OPTION E
	Adapted cultivars	Option A + early planting	Option B + optimal use of boma manure	Option C+ inter- cropping with nitrogen-	Option D + optimal plant spacing, n-p fertiliser,

				fixing legumes	mulch excess biomass	
CROP PRODUCTION COSTS						
Seeds/ha LH2(c) 0.8(a)0.2(b) \$2.6	7 \$2.67 \$2.67	\$2.67	\$8.23			
UM4(c) = 0.71(a) = 0.290	b) \$2.67	\$2.67	\$2.67	\$2.67	\$6.19	
$LM4^{(c)}$ 0.25 <sup>(a)</sup> 0.75 <sup>(a)</sup>	b) \$2.67	\$2.67	\$2.67	\$2.67	\$3.43	
$LM5^{(c)}$ 0.25 <sup>(a)</sup> 0.75 <sup>(a)</sup>	b) \$2.67	\$2.67	\$2.67	\$2.67	\$2.86	
UM6 <sup>(c)</sup> 0.75 <sup>(a)</sup> 0.25 <sup>(a)</sup>	<sup>b)</sup> \$2.67	\$2.67	\$2.67	\$2.67	\$2.29	
Fertilisers/ha						
$LH2^{(c)}$ 0.8 <sup>(a)</sup> 0.2 <sup>(a)</sup>	b) \$0	\$0	\$0	\$0	\$39.66	
$UM4^{(c)} = 0.71^{(a)} = 0.29^{(c)}$	b) \$0	\$0	\$0	\$0	\$39.66	
LM4 <sup>(c)</sup> 0.25 <sup>(a)</sup> 0.75 <sup>(a)</sup>	b) \$0	\$0	\$0	\$0	\$39.66	
LM5 <sup>(c)</sup> 0.25 <sup>(a)</sup> 0.75 <sup>(a)</sup>	b) \$0	\$0	\$0	\$0	\$39.66	
UM6 <sup>(c)</sup> 0.75 <sup>(a)</sup> 0.25 <sup>(a)</sup>	b) \$0	\$0	\$0	\$0	\$39.66	
Labour (1st fertiliser application)/ha	u \$0	\$0	\$0	\$0	\$12	
Labour (2nd fertiliser application)/h	a	\$0	\$0	\$0	\$0	\$12
Boma manure-labour	\$12	\$12	\$18	\$14	\$14	
Planting labour/ha	\$20	\$20	\$20	\$20	\$20	
1st Weeding labour/ha	\$45	\$46	\$46	\$46	\$46	
2nd Weeding labour/ha	\$45	\$45	\$45	\$45	\$45	
Harvesting/ha	\$25	\$35	\$46	\$48	\$70	
Fanya juu terracing cost/ha	\$42	\$42	\$42	\$42	\$42	
1st pesticide application		\$0	\$0	\$0	\$0	\$6
1st pesticide application		\$0	\$0	\$0	\$0	\$5
Total cost/ ha						
$LH2^{(c)}$ 0.8 <sup>(a)</sup> 0.2 <sup>(a)</sup>	<sup>b)</sup> \$192	\$202	\$219	\$217	\$320	
$UM4^{(c)} = 0.71^{(a)} = 0.29^{(c)}$	<sup>b)</sup> \$192	\$202	\$219	\$217	\$318	
$LM4^{(c)} = 0.25^{(a)} = 0.75^{(a)}$	b) \$192	\$202	\$219	\$217	\$315	
LM5 <sup>(c)</sup> 0.25 <sup>(a)</sup> 0.75 <sup>(a)</sup>	<sup>b)</sup> \$192	\$202	\$219	\$217	\$315	
$UM6^{(c)} = 0.75^{(a)} = 0.25^{(c)}$	b) \$192	\$202	\$219	\$217	\$314	
Yield mt per ha						
Good crop	1.46	2.07	2.69	2.81	4.11	
Fair crop	0.97	1.38	1.79	1.87	2.74	
Poor crop	0.39	0.55	0.72	0.75	1.10	
Probability of season type						
Good season	0.37	0.37	0.37	0.37	0.37	
Fair season	0.42	0.42	0.42	0.42	0.42	
Poor season	0.21	0.21	0.21	0.21	0.21	
Expected output/ ha	1.03	1.46	1.90	1.98	2.90	
Unit cost of maize after						
LH2(c) 0.8(a) 0.2(	o) \$187	\$139	\$115	\$110	\$110	
UM4(c) 0.71(a) 0.29(l	s) \$187	\$139	\$115	\$110	\$110	
LM4(c) 0.25(a) 0.75(l	) \$187	\$139	\$115	\$110	\$109	
LM5 <sup>(c)</sup> 0.25 <sup>(a)</sup> 0.75 <sup>(a)</sup>	+ - + -	\$139	\$115	\$110	\$108	
$UM6^{(c)} = 0.75^{(a)} = 0.25^{(c)}$	b) \$187	\$139	\$115	\$110	\$108	
Average unit cost -after researc	h	\$186.54	\$139	\$115	\$110	\$109
Unit cost saving after research	\$0	\$48	\$23	\$6	\$1	

<sup>a</sup> This is percentage of soil in a given zone which is chromic luvisols (clay loam) <sup>b</sup> This is percentage of soil in a given zone which is acrisol (sandy loam)

<sup>c</sup> For a brief description of the different zones see Table 2

Table 6.The after research costs of producing sorghum, beef and milk in Machakos under selected<br/>technologies developed in projects 8326 and 8735.

Cost item	Sorghum OPTION A	<b>Sorghum</b> OPTION B	<b>Sorghum</b> OPTION C	<b>Sorghum</b> OPTION D	<b>Sorghum</b> OPTION E	Beef Option F1	<b>Milk</b> OPTION F2
	Adapted	Option A +	Option B +	Option C+	Option D +	F1= Option E	F2= Option E
	cultivars	early planting	optimal use of boma	inter- cropping	- I		+ Katumani pits in the
		pranting	use of bollia	cropping	plant spacing,	pits in the	pits in the

	of milk		manure	with	n-p nitrogen-	production fertiliser,	production of beef fixing
	mulch excess legumes	biomass					
Seeds/ha							
$LH2^{(c)}$ 0.8 <sup>(a)</sup> 0.2 <sup>(b)</sup>	\$2.51	\$2.51	\$2.51	\$2.51	\$5.03		
$UM4^{(c)} = 0.71^{(a)} = 0.29^{(b)}$	\$2.51	\$2.51 \$2.51	\$2.51	\$2.51	\$5.03		
$LM4^{(c)}$ 0.25 <sup>(a)</sup> 0.75 <sup>(b)</sup>	\$2.51	\$2.51	\$2.51	\$2.51	\$5.03		
$LM5^{(c)} = 0.25^{(a)} = 0.75^{(b)}$	\$2.51	\$2.51	\$2.51	\$2.51	\$5.03		
$UM6^{(c)} = 0.75^{(a)} = 0.25^{(b)}$	\$2.51	\$2.51	\$2.51	\$2.51	\$5.03		
Fertilisers/ha							
LH2 <sup>(c)</sup> $0.8^{(a)}$ $0.2^{(b)}$	0	0	0	0	\$39.66		
$UM4^{(c)}$ 0.71 <sup>(a)</sup> 0.29 <sup>(b)</sup>	0	0	0	0	\$39.66		
$LM4^{(c)}$ 0.25 <sup>(a)</sup> 0.75 <sup>(b)</sup>	0	0	0	0	\$39.66		
$LM5^{(c)}$ 0.25 <sup>(a)</sup> 0.75 <sup>(b)</sup>	0	0	0	0	\$39.66		
$UM6^{(c)}$ 0.75 <sup>(a)</sup> 0.25 <sup>(b)</sup>	0	0	0	0	\$39.66		
Labour (1st fertiliser application)/ha	0	0	0	0	\$12		
Labour (2nd fertiliser application)/ha		0	0	0	0	\$12	
Boma manure-labour	\$12	\$12	\$24	\$24	\$24		
Planting labour/ha	\$20	\$20	\$20	\$20	\$20		
1st Weeding labour/ha	\$46 \$27	\$46	\$46	\$46	\$46		
2nd Weeding labour/ha	\$37 \$25	\$45 \$25	\$45	\$45 \$50	\$45		
Harvesting/ha	\$25 \$42	\$35 \$42	\$46 \$42	\$50 \$42	\$70 \$42		
Fanya juu terracing cost/ha 1st pesticide application	\$4Z	\$42 \$0	\$42 \$0	\$42 \$0	\$42 \$0	\$6	
1st pesticide application		\$0 \$0	\$0 \$0	\$0 \$0	\$0 \$0	\$0 \$5	
Cost of fodder (maize stover) /animal/	vear	<b>\$</b> 0	na	na	na	\$88	\$88
Cost of reclaiming grazing lands	yeur	na	na	na	na	\$18	\$18
Herdsmen costs/ animal/ year		na	na	na	na	\$3	\$3
Veterinary services costs / animal/ year	ſ		na	na	na	\$13	\$13
Treatment drugs costs / animal/ year		na	na	na	na	\$3	\$3
Total cost	/ha	/ha	/ha	/ha	/ha	/animal/year	/animal/year
LH2 <sup>(c)</sup> $0.8^{(a)}$ $0.2^{(b)}$	\$183	\$202	\$225	\$229	\$326	\$125	\$125
$UM4^{(c)}$ 0.71 <sup>(a)</sup> 0.29 <sup>(b)</sup>	\$183	\$202	\$225	\$229	\$326	\$125	\$125
$LM4^{(c)}$ 0.25 <sup>(a)</sup> 0.75 <sup>(b)</sup>	\$183	\$202	\$225	\$229	\$326	\$125	\$125
$\underset{UM6(c)}{\overset{LM5(c)}{UM6(c)}} \overset{0.25(a)}{0.75(a)} \overset{0.75(b)}{0.25(b)}1$	83 \$202	\$202 \$225	\$ <sup>225</sup>	\$ <sup>3229</sup>	\$ <sup>125</sup>	\$125 \$125	\$125
Yield			mt/ha	mt/ha	mt/ha	mt/herd/year	mt/herd/year
Good crop	1.46	2.07	2.69	2.93	4.10	0.53	0.42
Fair crop	0.97	1.38	1.79	1.95	2.73	0.35	0.28
Poor crop	0.39	0.55	0.72	0.78	1.09	0.18	0.14
Probability of season type							
Good season	0.37	0.37	0.37	0.37	0.37	0.37	0.37
Fair season	0.42 0.21	0.42	0.42 0.21	0.42 0.21	0.42 0.21	0.41 0.21	0.41 0.21
Poor season Expected output/ ha		0.21					
Unit cost after	1.03	1.46	1.90	2.07	2.89	0.38	0.30
$LH2^{(c)}$ 0.8 <sup>(a)</sup> 0.2 <sup>(b)</sup>	\$179	\$139	\$119	\$111	\$113	\$332	\$415
$UM4^{(c)} = 0.71^{(a)} = 0.29^{(b)}$	\$179	\$139	\$119	\$111	\$113	\$332	\$415
$LM4^{(c)}$ 0.25 <sup>(a)</sup> 0.75 <sup>(b)</sup>	\$179	\$139	\$119	\$111	\$113	\$332	\$415
$LM5^{(c)} = 0.25^{(a)} = 0.75^{(b)}$	\$179	\$139	\$119	\$111	\$113	\$332	\$415
$UM6^{(c)}$ 0.75 <sup>(a)</sup> 0.25 <sup>(b)</sup>	\$179	\$139	\$119	\$111	\$113	\$332	\$415
Average unit cost -after		\$179	\$139	\$119	\$111	\$113	\$332 \$415
Unit cost saving after research	\$0	\$40	\$20	\$8	(\$2)	\$33	\$78

<sup>a</sup> This is percentage of soil in a given zone which is chromic luvisols (clay loam) <sup>b</sup> This is percentage of soil in a given zone which is acrisol (sandy loam) <sup>c</sup> For a brief description of the different zones see Table 2

The main impact in Australia from the two projects, PN8326 and PN8735, is related to the contribution of the two projects to the development of the legume ley system in Australia's semi-arid tropics. When looking for ways of increasing the quantity of useable nitrogen compounds in the soil by growing nitrogen-fixing legumes, a little-known plant called Cavalcade (centrosema pascuorum) was assessed. The research under the two projects helped prove that Cavalcade, originally a native of Central and South America, was of value as a legume, particularly in a sorghum-growing system, and showed the best way of integrating it into a system. As well as enriching the soil with nitrogen, Cavalcade also offers green forage for livestock and can be used as hay.

McCown et al (1993) indicate that under this legume ley system the following impacts are achieved:

- average (3 years) annual live-weight gains of steers are about 123 kg/head when the steers graze on native pasture in the growing season, and in the cropping lands in the dry season, compared to 93 kg/head for steers grazing on native pasture continuously;
- two years of Cavalcade can provide 80-120 kg/ha of nitrogen fertiliser to a sorghum crop with a saving of \$70 in fertiliser costs;
- only 2 litres/ha Roundup are needed to kill the ley and provide effective weed control; and
- higher yields of sorghum under a legume ley system are achievable compared to yields achievable in the traditional system.

Table 7 shows estimates of costs of producing beef and sorghum in the Northern Territory, before and after research. The before research cost estimates are based on ABARE (1994). Information on herd size was obtained from ABARE (1994) and the data on herd structure was from Furmage (1994). Data on the impact on liveweights of livestock was obtained from McCown (1993) and Price et al (1996). Data on yields of sorghum are from McCown (1993) and Thiagalingam et al(undated). Data on prices of beef and sorghum was obtained from ABARE (1995). Val Hristova (pers comm, Northern Territory Primary Industries and Fisheries, 1996) provide the following estimates of gross margins for gain sorhum growing in the Katherine

ζιφυτο	Gross margins for grain sorghum growing in the Katherine region under conventional tillage	Gross margins for grain sorghum growing in the Katherine region under serv tillage
Yield (tons/ha)	2.0	2.5
Price (\$/ton)	230	230
Gross Income	460	575
Land preparation	13	20
Planting	47	47
Fertiliser	83	83
Post planting weed control	17	17
Harvesting	18	13
Postharvest	94	118
Total variable costs	267	297
Gross margin per hectare	193	278

region:

These numbers are used as a starting point in the estimation of the before and after research costs in Table 7. While the estimates by Hristova do not include overhead and fixed costs, Table 7 includes estimates of these based on ABARE (1994). While Hristova's estimates do not allow for decreases in fertiliser costs, and no increases in weed control costs, estimates in Table 7 allow for decreases in fertiler costs, and increases in weed control costs after research.

Table 7 indicates that before research it was uneconomic to produce sorghum in the Northern Territory since the price of sorghum (average bulk quote for grain delivered in Sydney region) was lower than the unit cost of producing sorghum in Northern Territory at the time. Research reduces the unit costs of producing both sorghum and beef in the Northern Territory.

#### **3.4** Adoption of technologies

Table 7. The key assumptions about, and estimates of the costs of producing beef and<br/>sorghum in Northern Territory, Australia, 1991.

					Beef and sorghum before	Beef and sorghum after
		9				
·	umptions about an av	erage farm	<b>.</b>		100 11 5	100 11 7
1	Total revenue $(a)$		\$A, 1991		432615	432615
	Revenue—beef <sup>(a)</sup>	(a)	\$A, 1991		431993	431993
2	Revenue—sorghum		\$A, 1991		622	622
2	Share of revenue—b		Proportion		0.9985622	0.9985622
2	Share of revenue—se	orgnum	Proportion		0.0014378	0.0014378
3	Herd size <sup>(a)</sup> Calves <sup>(b)</sup>		Number	0.22	6646	6646
		(b)	Proportion	0.23	1528.58	1528.58
	Cows, Heifers Steers, bullock		Proportion	0.56	3721.76	3721.76
	Bulls <sup>(b)</sup>	s (0)	Proportion	0.17	1129.82	1129.82
			Proportion	0.03	199.38	199.38
	Beef cattle sold <sup>(a)</sup>	nual liveweight gain			93 1423	123 1423
		(d) (c)	Number			
	Average weight of ca	arcass (u), (c)	Τ		188	210
	Total output—beef	1 (c) ( )	Tonnes Tonnes		267.524 2.0	298.83 2.5
	Yield per hectare- so	ingnum (°, (e)	Tonnes		2.0	2.3
					Beef and	Beef and
					sorghum costs	sorghum costs
					before 1991	after 1991
					\$A	\$A
Input co						
	Purchases—beef catt	tle			86,961	86,961
	Hired labour				74,368	78,086
	Fertiliser				2,354	2,284
	Fodder				18,196	18,196
	Crop and pasture che	emicals			1,147	1,262
	Fuel, oil and greases				50,806	50,806
	Repair and maintena	nce			51,430	51,430
	Other materials				35,926	35,926
	Contracts				16,481	16,481
	Rates				2,976	2,976
	Other services				106,385	106,385
	Interest				61,636	61,636
	Rent				4,275	4,275
	Payment to sharefar	mers			1,788	1,788
	Other cash costs	D ( 1 )			19,948	19,948
	Total	Beef and sorghum			534,677	538,440
	Total cost	Beef			534,071	537,829
	Cost per ton	Beef			1,996	1,800
	Cost saving per ton	Beef				197
	Price per ton—bee	ef <sup>(1)</sup>				2160

2160

Total cost	Sorghum	606	612
Cost per ton	Sorghum	303.16	244.69
Cost saving per ton	Sorghum		58
Price per ton—sorgh	um (f)	230	230

<sup>a</sup> ABARE (1994) <sup>b</sup> Furmage (1994) <sup>c</sup> McCown et al (1993) <sup>d</sup> Price, et al (1996) <sup>e</sup> Thiagalingam et al (undated) <sup>f</sup> ABARE (1995)

The benefits from a technology depend on the level of adoption of the technology by smallholders. In the case of eastern Kenya, Rukandema et al. (1981) and Muhammad and Parton (1992) estimated the adoption levels in eastern Kenya for various technologies as shown in Table 8.

The innovations requiring little direct cash outlays (inorganic fertilisers, terracing and early planting) are the most widely adopted. These comprise the poor person's technology (Muhammad and Parton, 1992). Terracing and boma manure are complementary techniques for improved soil and water management, which place high demands on available labour but do not necessarily require cash for their implementation.

In Australia, Price (pers comm, Department of Primary Industry and Fisheries, Northern Territory, 1996), estimates that, in Northern Territory, there is approximately 5000 - 6000 hectares of mixed grass and centurion pasture and probably another 100 hectares of centurion (Cavalcade) by itself. The total area planted to sorghum in Australia is about 502000 hectares (ABARE, 1995).

### 3.5 Estimating the direct welfare benefits of the research project: Key parameters

To estimate the direct welfare benefits from project 8326 and 8735, use is made of standard equations for producer and consumer surplus developed by Davis et al. (1987) for projects where research leads to savings in the unit cost of producing a commodity. Since Kenya does not trade significantly in the four commodities that were affected by this project, a closed economy model is applied in the evaluation of the welfare benefits from the project.

The cost savings associated with the different technologies developed under projects 8326 and 8735, and which are included in this economic assessment, are discussed in the next section. Computation using Davis et al. (1987) requires in addition:

- information on production of the commodities which research affects;
- the prices of those commodities; and
- the elasticity of demand and supply for the commodities.

 Table 8. Estimates of adoption rates for selected technologies in Machakos, Kenya

Technology

Adopters as proportion 1980<sup>a</sup>

Adopters as proportion 1990<sup>b</sup>

(

Well adapted cultivar (KCB seed)	0.31	0.30
Early planting date	not estimated	0.56
Medium planting date	not estimated	0.37
Late planting date	not estimated	0.07
Use of boma manure (organic fertilisers)	0.68	0.83
Use of nitrogen fixing legumes	not estimated	0.22 <sup>c</sup>
Use of nitrogen fertilisers (inorganic)	0.08	0.18
Pesticides	0.15	0.17
Mulching	0.00	0.00
Terracing	not estimated	0.78 <sup>c</sup>

Sources:<sup>a</sup> Rukandema et al (1981) <sup>b</sup> Muhammad and Parton (1992) <sup>c</sup> Ockwell et al (1991)

#### Production

In the case of projects 8326 and 8735, the commodities included in the assessment are maize, sorghum, beef and milk. Important aspects of the analysis of the production data were:

- Given that the project had a focus on dryland land farming, the proportions of commodity production in the seasonally dry, semi-arid and arid climatic zones in the different countries are used to estimate the total production of the commodities targeted by the two projects.
- Since the project focused on Ukambani and not Kenya as a whole, only a fraction of the Kenyan output is used in the analysis. It is estimated that the Ukambani region produces about 111 000 tonnes of maize and about 6000 tonnes of sorghum. These estimates, together with data on Kenya's total production of these commodities, are used to estimate Ukambani's share in Kenya's output of maize and sorghum.
- In Australia account is taken of production of sorghum and beef in the Northern Territory only. Coombs (1994) estimated that production of sorghum in Northern Territory is 500 to 3000 tonnes annually. With respect to beef production, ABARE (1994) shows that Northern Territory produces about 9 percent of beef produced in Australia.

#### Prices and elasticity of demand and supply

The prices for maize, sorghum, beef and milk used in this assessment were taken from ACIAR's ABARE (1995) while the elasticities of supply and demand were obtained from ACIAR's Economic Evaluation Unit's database and were as follows.

Commodity	Elasticity of demand	Elasticity of supply
Maize	-0.1	0.1
Sorghum	-0.2	0.1
Beef	-0.4	0.4
Milk	-0.04	0.02

#### 4 RESULTS

This section reports the main results on the welfare impacts of projects 8326 and 8735. The preliminary results are divided into three parts as follows:

- the changes in the unit costs associated with the different options;
- the present values of welfare benefits generated by the different options;
- the rates of return due to the project;
- the flow of benefits over time; and
- sensitivity analyses.

#### 4.1 Estimates of changes in the unit costs of the different options

Table 9 summarises the estimates of the unit-cost changes associated with the different options. In the research evaluation model used here, the unit-cost change is one of the most important expressions of the impact of the project. The unit-cost change is the difference between the cost per unit of producing output after research and the unit cost of producing the output before research. A negative unit-cost change means that the research results, if adopted, are likely to generate welfare benefits to the producers and the consumers of the respective commodity. A zero unit-cost change mean that adoption of the option is not likely to generate any welfare benefits. A positive unit-cost change means that the technological option will not be adopted by farmers, since the technology increases unit costs of production.

The results in Table 9 seem to suggest that, in Machakos, the highest unit-cost reduction of \$A78/MT is associated with option F in the production of milk. The next highest unit-cost reduction is associated with Option B in the production of maize followed by Option B in the production of sorghum. While from the project scientists' viewpoint, Option E is the most promising, in the analysis it is associated with the lowest unit-cost reductions. In Australia, the largest impact on costs was on the unit cost of producing beef.

#### Table 9. Estimates of changes in the unit cost reductions associated with the different options

	Option name	Maize (\$A/MT)	Sorghum (\$A/MT)	Milk (\$A/MT)	Beef (\$A/MT)
	MACHAKOS				
А	Adoption of well adapted cultivars	0	0	ne	ne
В	Combination of Option A and the adoption of early planting practices	-48	-40	ne	ne
С	Combination of Option C and the optimal use of boma manure	-23	-20	ne	ne
D	Combination of Option C and the practice of intercropping with nitrogen fixing legumes	-6	-8	ne	ne
E	Combination of option D with optimal plant spacing, the optimal use of nitrogen and phosphorus fertilisers and mulching excess biomass	-1	+2	ne	ne
F	Combination of option E with the use of Katumani pits in livestock production	na	na	-33	-78
	AUSTRALIA		50		107
	A legume ley system		-58		-197

na: not applicable

ne: not estimated. Technologies which increase the yields of maize and sorghum increase the production of stover and other residues used as livestock feed in Machakos. Under current practice any increase in crop residues is used for livestock feed. However a major aspect of the project was designed to change farmers' practice so that more of the residues are used to reduce soil erosion.

4.2 Estimates the present values of benefits generated by the options

These estimates are conservative. They are based on benefits accruing to producers and consumers in Ukambani, Machakos only and exclude the possible spillover effects to other semi-arid regions in Kenya and in other parts of the world. Similarly, in Australia, estimates cover only Northern Territory where the research was undertaken, even though the legume ley system may, in the future, be applicable to other semi-arid regions of Australia. Val Hristova (1996, pers comm., Northern Territory Department of Primary Industries and Fisheries, Darwin) indicates that this system is applicable to a number of field crops suited to the conditions at the Top End of Northern Territory. These include maize, sesame, and mung beans. However, these flow on benefits have not been include in the evaluation.

In the case of Machakos, the benefits are estimated using a closed economy model. However, in the case of Northern Territory an open economy model is used, because Northern Territory trades in both beef and sorghum. In both cases, the impact on the rest of the world, through changes in the world prices, is negligible.

Table 10, Table 11 and Table 12 summarise the flow of benefits from the project in nominal dollar values assuming a time horizon of 30 years from the start of the project. Table 10 and Table 11 show the flows of welfare benefits to farmers in Machakos over a 30 year time horizon generated from the adoption of technologies developed under ACIAR projects 8326 and 8735. Table 12 shows estimates of benefits to Northern Territory in Australia. The present values depend on the unit cost reductions, the adoption rates assumed for the different options, the outputs and prices of the different commodities in the Ukambani farming system, the elasticities of demand and supply for the different commodities and the discount rate (assumd to be 8 percent in this paper).

#### Table 10.

# Flows of benefits accruing to maize producers in Machakos from the adoption of selected technologies developed during projects PN8326 and PN8735. (\$A, '000, unadjusted for inflation)

		Kenya Maize OPTION A Adapted cultivars planting manure	Kenya Maize OPTION B Option A + early use of boma with nitrogen-	Kenya Maize OPTION C Option B + optimal cropping n-p	Kenya Maize OPTION D Option C +- inter- plant spacing, fixing legumes	Kenya Maize OPTION E Option D + optimal fertilizer, mulch, excess biomass
Year No.	YEAR					
1	1983	\$0	\$0	\$0	\$0	\$0
2	1984	\$0 \$0	\$0 \$0	\$0 \$0	\$0 \$0	\$0 \$0
3	1985	\$0 \$0	\$0 \$0	\$0 \$0	\$0 \$0	\$0 \$0
4	1986	\$0 \$0	\$0 \$0	\$0 \$0	\$0 \$0	\$0
5	1987	\$0 \$0	\$0 \$0	\$0 \$0	\$0 \$0	\$0 \$0
6	1988	\$0 \$0	\$0 \$0	\$0 \$0	\$0	\$0
7	1989	\$0	\$0	\$0	\$0	\$0
8	1990	\$0	\$2,843,352	\$543,414	\$6,118	\$615
9	1991	\$0	\$2,843,352	\$543,414	\$12,237	\$1,229
10	1992	\$0	\$2,843,352	\$543,414	\$18,355	\$1,844
11	1993	\$0	\$2,843,352	\$543,414	\$24,473	\$2,458
12	1994	\$0	\$2,843,352	\$543,414	\$30,591	\$3,073
13	1995	\$0	\$2,843,352	\$543,414	\$36,710	\$3,687
14	1996	\$0	\$2,843,352	\$543,414	\$42,828	\$4,302
15	1997	\$0	\$2,843,352	\$543,414	\$48,946	\$4,916
16	1998	\$0	\$2,843,352	\$543,414	\$55,064	\$5,531
17	1999	\$0	\$2,843,352	\$543,414	\$61,183	\$6,145
18	2000	\$0	\$2,843,352	\$543,414	\$61,183	\$6,145
19	2001	\$0	\$2,843,352	\$543,414	\$61,183	\$6,145
20	2002 \$0 \$2,843	3,352 \$543,414	\$61,183	\$6,145		
21	2003	\$0	\$2,843,352	\$543,414	\$61,183	\$6,145
22	2004	\$0	\$2,843,352	\$543,414	\$61,183	\$6,145
23	2005	\$0	\$2,843,352	\$543,414	\$61,183	\$6,145
24	2006	\$0	\$2,843,352	\$543,414	\$61,183	\$6,145
25	2007	\$0	\$2,843,352	\$543,414	\$61,183	\$6,145
26	2008	\$0	\$2,843,352	\$543,414	\$61,183	\$6,145
27	2009	\$0	\$2,843,352	\$543,414	\$61,183	\$6,145
28	2010	\$0	\$2,843,352	\$543,414	\$61,183	\$6,145
29	2011	\$0	\$2,843,352	\$543,414	\$61,183	\$6,145
30	2012	\$0	\$2,843,352	\$543,414	\$61,183	\$6,145
Discount rate <b>Present valu</b>		0.08 <b>\$0</b>	0.08 <b>\$17,206,299</b>	0.08 <b>\$3,288,420</b>	0.08 <b>\$247,386</b>	0.08 <b>\$24,847</b>

# Table 11. Flows of benefits accruing to producers sorghum, milk and beef in Machakos from the adoption of selected technologies developed during projects PN8326 and PN8735

excess		Kenya Sorghum OPTION A Adapted cultivars of milk biomass	Kenya Sorghum OPTION B Option A + early planting	Kenya Sorghum OPTION C Option B + optimal use of boma manure	Kenya Sorghum OPTION D Option C+ inter- cropping with	Kenya Sorghum OPTION E Option D + optimal plant spacing, n-p nitrogen-	Kenya Beef OPTION F1 F1= Option E+ Katumani pits in the production fertiliser,	Kenya Milk OPTION F2 F2= Option E+ Katumani pits in the production of beef fixing mulch legumes
Year No. 1	year 1983	\$0	\$0 \$0	\$0	\$0	\$0	\$0	
2	1984	\$0	\$0	\$0	\$0	\$0	\$0	\$0
3	1985	\$0 \$0	\$0 \$0	\$0 \$0	\$0 \$0	\$0 \$0	\$0 \$0	\$0 \$0
4	1986	\$0 \$0	\$0 \$0	\$0 \$0	\$0 \$0	\$0 \$0	\$0 \$0	\$0 \$0
5	1987	\$0 \$0	\$0 \$0	\$0 \$0	\$0 \$0	\$0 \$0	\$0 \$0	\$0 \$0
6	1988	\$0	\$0	\$0	\$0	\$0	\$0	\$0
7	1989	\$0	\$0	\$0	\$0	\$0	\$0	\$0
8	1990	\$2,095	\$138,270	\$25,699	\$499	(\$51)	\$4,128	\$86,379
9	1991	\$2,095	\$138,270	\$25,699	\$999	(\$101)	\$8,256	\$172,757
10	1992	\$2,095	\$138,270	\$25,699	\$1,498	(\$152)	\$12,384	\$259,136
11	1993	\$2,095	\$138,270	\$25,699	\$1,997	(\$203)	\$16,512	\$345,515
12	1994	\$2,095	\$138,270	\$25,699	\$2,497	(\$253)	\$20,640	\$431,894
13	1995	\$2,095	\$138,270	\$25,699	\$2,996	(\$304)	\$24,768	\$518,272
14	1996	\$2,095	\$138,270	\$25,699	\$3,496	(\$355)	\$28,897	\$604,651
15	1997	\$2,095	\$138,270	\$25,699	\$3,995	(\$405)	\$33,025	\$691,030
16	1998	\$2,095	\$138,270	\$25,699	\$4,494	(\$456)	\$37,153	\$777,409
17	1999	\$2,095	\$138,270	\$25,699	\$4,994	(\$507)	\$41,281	\$863,787
18	2000	\$2,095	\$138,270	\$25,699	\$4,994	(\$507)	\$41,281	\$863,787
19	2001	\$2,095	\$138,270	\$25,699	\$4,994	(\$507)	\$41,281	\$863,787
20	2002	\$2,095	\$138,270	\$25,699	\$4,994	(\$507)	\$41,281	\$863,787
21	2003	\$2,095	\$138,270	\$25,699	\$4,994	(\$507)	\$41,281	\$863,787
22	2004	\$2,095	\$138,270	\$25,699	\$4,994	(\$507)	\$41,281	\$863,787
23	2005	\$2,095	\$138,270	\$25,699	\$4,994	(\$507)	\$41,281	\$863,787
24	2006	\$2,095	\$138,270	\$25,699	\$4,994	(\$507)	\$41,281	\$863,787
25	2007	\$2,095	\$138,270	\$25,699	\$4,994	(\$507)	\$41,281	\$863,787
26	2008	\$2,095	\$138,270	\$25,699	\$4,994	(\$507)	\$41,281	\$863,787
27	2009	\$2,095	\$138,270	\$25,699	\$4,994	(\$507)	\$41,281	\$863,787
28	2010	\$2,095	\$138,270	\$25,699	\$4,994	(\$507)	\$41,281	\$863,787
29	2011	\$2,095	\$138,270	\$25,699	\$4,994	(\$507)	\$41,281	\$863,787
30	2012	\$2,095	\$138,270	\$25,699	\$4,994	(\$507)	\$41,281	\$863,787
Discount rate		0.08	0.08	0.08	0.08	0.08	0.08	0.08
Net prese value of benefits	ent	\$12,679	\$836,726	\$155,516	\$20,191	(\$2,048)	\$166,914	\$3,492,634

### (\$A, '000, unadjusted for inflation)

benefits

# Table 12Flows of benefits accruing to producers sorghum, and beef in Northern Territory<br/>from the adoption of selected technologies developed during projects PN8326 and<br/>PN8735.

#### Year number Year Sorghum Beef Total 1983 \$0.00 \$0.00 1 \$0.00 2 1984 \$0.00 \$0.00 \$0.00 3 1985 \$0.00 \$0.00 \$0.00 4 1986 \$0.00 \$0.00 \$0.00 5 1987 \$0.00 \$0.00 \$0.00 6 1988 \$0.00 \$0.00 \$0.00 7 1989 \$0.00 \$0.00 \$0.00 8 1990 \$0.00 \$0.00 \$0.00 9 1991 \$2.20 \$2.20 \$0.00 10 1992 \$0.02 \$9.26 \$9.28 111993 \$0.03 \$12.73 \$12.75 12 1994 \$0.03 \$15.53 \$15.56 13 1995 \$0.05 \$19.88 \$19.93 14 1996 \$0.05 \$23.39 \$23.44 15 1997 \$0.07 \$28.63 \$28.70 1998 \$28.63 \$28.70 16 \$0.07 \$0.07 17 1999 \$28.63 \$28.70 18 2000 \$0.07 \$28.63 \$28.70 19 2001 \$0.07 \$28.63 \$28.70 20 2002 \$0.07 \$28.63 \$28.70 21 2003 \$0.07 \$28.63 \$28.70 2.2 2004 \$0.07 \$28.63 \$28.70 23 2005 \$0.07 \$28.63 \$28.70 24 2006 \$0.07 \$28.63 \$28.70 25 2007 \$0.07 \$28.63 \$28.70 26 2008 \$0.07 \$28.63 \$28.70 27 2009 \$0.07 \$28.63 \$28.70 28 2010 \$28.70 \$0.07 \$28.63

\$0.07

\$0.07

\$0.0003

0.08

#### (\$A, 1990, millions)

The highest benefits are from technologies that do not require high levels of cash outlays to adopt, namely early planting, and boma manure. The technologies that require high levels of cash outlays (use of fertilisers) or which are associated with high perceived opportunity costs (mulching) tend to generate lower benefits over the period. The explanation for these low levels of benefits is that there is a lower level of adoption of those technologies.

\$28.63

\$28.63

\$0.1186

0.08

\$28.70

\$28.70

\$0.1188

0.08

#### 4.3 Estimates of the rate of return due to the project

2011

2012

29

30

Rate of discount

NPV in millions \$A, 1991

Table 13 consolidates the estimates of benefits and incorporates the research cost into the analysis to obtain an estimate of the net present value and the internal rate of return for the project. Table 13 shows that these two projects are likely, by the year 2012, to have generated net welfare benefits (net of research costs) equal to about \$A18.5 million with an internal rate of return of just over 20%.

The rate of return of 20% is high given that the two projects focussed on an area that is in the climatically harsh, semi-arid tropics.

#### Flows of benefits accruing to farmers in Machakos, Kenya and Northern Territory Table 13. from the adoption of selected technologies developed during projects PN8326 and PN8735

Year no.	Year	Australia	Kenya	Total benefits	Research costs	Net benefits
1	1983	\$0.000	\$0.00	\$0.00	\$2.12	(\$2.12)
2	1984	\$0.000	\$0.00	\$0.00	\$2.21	(\$2.21)
3	1985	\$0.000	\$0.00	\$0.00	\$1.90	(\$1.90)
4	1986	\$0.000	\$0.00	\$0.00	\$0.43	(\$0.43)
5	1987	\$0.000	\$0.00	\$0.00	\$0.54	(\$0.54)
6	1988	\$0.000	\$0.00	\$0.00	\$0.93	(\$0.93)
7	1989	\$0.000	\$0.00	\$0.00	\$0.84	(\$0.84)
8	1990	\$0.000	\$3.88	\$3.88	\$0.08	\$3.80
9	1991	\$0.002	\$3.75	\$3.75	\$0.08	\$3.67
10	1992	\$0.009	\$3.85	\$3.86	\$0.03	\$3.83
11	1993	\$0.013	\$3.94	\$3.96	\$0.00	\$3.96
12	1994	\$0.016	\$4.04	\$4.06	\$0.00	\$4.06
13	1995	\$0.020	\$4.14	\$4.16	\$0.00	\$4.16
14	1996	\$0.023	\$4.24	\$4.26	\$0.00	\$4.26
15	1997	\$0.029	\$4.33	\$4.36	\$0.00	\$4.36
16	1998	\$0.029	\$4.43	4.46	\$0.00	\$4.46
17	1999	\$0.029	\$4.53	\$4.56	\$0.00	\$4.56
18	2000	\$0.029	\$4.53	\$4.56	\$0.00	\$4.56
19	2001	\$0.029	\$4.53	\$4.56	\$0.00	\$4.56
20	2002	\$0.029	\$4.53	\$4.56	\$0.00	\$4.56
21	2003	\$0.029	\$4.53	\$4.56	\$0.00	\$4.56
22	2004	\$0.029	\$4.53	\$4.56	\$0.00	\$4.56
23	2005	\$0.029	\$4.53	\$4.56	\$0.00	\$4.56
24	2006	\$0.029	\$4.53	\$4.56	\$0.00	\$4.56
25	2007	\$0.029	\$4.53	\$4.56	\$0.00	\$4.56
26	2008	\$0.029	\$4.53	\$4.56	\$0.00	\$4.56
27	2009	\$0.029	\$4.53	\$4.56	\$0.00	\$4.56
28	2010	\$0.029	\$4.53	\$4.56	\$0.00	\$4.56
29	2011	\$0.029	\$4.53	\$4.56	\$0.00	\$4.56
30	2012\$0.029	\$4.53	\$4.56	\$0.00	\$4.56	
Net present of benefits (	value (\$A, m, 1990)	\$0.119	\$25.57	\$25.69	\$7.23	\$18.46

#### (\$A, 1990, millions)

Internal rate of return (percent)

5.

#### 20.43% THE IMPACT ON SCIENTIFIC KNOWLEDGE AND HUMAN CAPACITY **BUILDING BY RESEARCH PROJECT (8326/8735)**

#### 5.1 The impact to knowledge

This project has led to two volumes of conference proceedings: Probert (Ed., 1992) and Craswell and Simpson (1994). In addition, more than 20 conference and journal papers were written as part of the project. Details of these papers are in Appendix A.

#### 5.2 Human capacity building impacts

Improving the research capability of Kenyan scientists and institutions responsible for research on agricultural land management in semi-arid regions was one of the goals of the project. At the end of the project there was a core of scientists and support staff placed at the Kenya Agricultural Research Institute-Katumani who are able to continue the research work conducted in the two ACIAR projects. Training was through formal studies at Australian Universities. As part of this activity, 12 theses were written (6 at PhD level and 6 at Masters level). Details of these are in Appendix A.

### 6. CONCLUDING REMARKS

This paper has discussed the assessment of two ACIAR projects whose aim was to improve dry land crop and forage production in the semi-arid tropics. The results on the direct welfare impacts of the project indicate that these two projects led to a net benefits of about \$A 18.5 million and an internal rate of return of about 20% per annum. Most of these benefits are projected benefits since the project was completed only a few years ago. The estimates are conservative since they do not take into account the possible spillovers to other regions and are based on the assumption that the adoption levels remain at the estimated levels in 1990 and do not change over the 30 year period.

In addition to the direct welfare benefits, the project contributed to knowledge of dry land farming in the semiarid tropics and increased the research capacity of Kenyan scientists and institutions.

#### REFERENCES

- ABARE 1994. Farm surveys report. Australian Bureau of Agricultural and Resource Economics, Canberra.
- ABARE 1995. Australian Commodity Statistics. Australian Bureau of Agricultural and Resource Economics, Canberra.
- Audi, P O. 1992. Productivity, and adoption of new technologies in smallholder farms in semi-arid Machakos and Kitui Districts, eastern Kenya. M.Sc (Agricultural Economics), Thesis submitted to the College of Agriculture and Forestry, West Virginia University, West Virginia, USA.
- Carberry, P S, and Abrecht, D G. 1990. Tailoring crop models to semi-arid tropics, in Muchow, R C, and Bellamy, J A. (Eds). Climatic risk in crop production: models and management for the semi-arid tropics and subtropics, Proceedings of the International Symposium on climatic risk in crop production: models and management for the semi-arid tropics and subtropics held in Brisbane, Australia, 2–6 July 1990, CAB International, UK.
- Coombs, B. Editor. 1994. Grains—Australian grains: a complete reference book on the grains industry. Morescope Publishing, Camberwell, Victoria.
- Craswell, E T, and Simpson, J. 1994. Soil fertility and climatic constraints in dryland agriculture. Proceedings of ACIAR/SACCAR Workshop held at Harare, Zimbabwe, 30 August–1 September 1993, Australian Centre for International Agricultural Research, Canberra 1994.
- Davis, J S, Oram, P K, and Ryan, J G. 1987. Assessment of agricultural research priorities: an international perspective. Australian Centre for International Agricultural Research, Canberra and International Food Policy Research Institute, Washington, DC.
- Day, J C, and Aillery, M P. 1988. Soil and moisture management in Mali: a case study analysis for West Africa, Agricultural Economics, 2, 209–222.
- FAO 1994. Data on Food and Agriculture, Food and Agriculture Organisation of the United Nations, Rome, Transcribed from the FAO data tapes by Prue Phillips, Australian National University, Canberra.
- Furmage, B. 1994. Herd composition, in ABARE 1994. Farm surveys report. Australian Bureau of Agricultural and Resource Economics, Canberra.
- Gicheru, P T, and Ita, B N. 1987. Detailed soil survey of Katumani National Dryland Farming Research Station farms, Machakos District. Ministry of Agriculture national Agricultural Laboratory. Kenya Soil Survey Detailed Soil Survey Report No. D43, Republic of Kenya.
- Itty, P, Chema, S, d'Ieteren, G D M, Durkin, J, Leak, S G A, Maehl, J H H, Maloo, S H, Mukendi, F, Nagda, S M, Rarieya, J M, Thorpe, W, and Trail, J C M. 1987. Economic aspects of cattle production and of chemoprophylaxis for control of trypanosomiasis in village East African Zebu cattle in Kenya, Chapter

35 in ILCA/ILRAD, 1987, The African trypanotolerant livestock network. Livestock production in tsetse affected areas of Africa, Proceedings of a meeting held 23–27 November 1987, Nairobi, Kenya.

- Jaetzold, R, and Schmidt, H. 1983. Natural Conditions and Farm Management Information. Farm Management Handbook of Kenya, Volume II/C, East Kenya (Eastern and Coast Provinces), Ministry of Agriculture, Kenya.
- Jahnke, H E, Tacher, G, Keil, P, and Rojat, D. 1987. Livestock production in tropical Africa, with special reference to the tsetse-affected zone, chapter 1 in ILCA/ILRAD, 1987, The African trypanotolerant livestock network. Livestock production in tsetse affected areas of Africa, Proceedings of a meeting held 23–27 November 1987, Nairobi, Kenya.
- Keating, B A. 1989. Research on maize in semi-arid Kenya—the role of simulation models, in Proceedings of a Water Conservation Workshop, Laikipia Research Programme, Nanyuki, Kenya, August 1989. pp. 57–75.
- Keating, B, and Craswell, E. 1990. Beating the climatic odds, Partners in Research for Development, pp. 12– 15.
- Keating, B A, Siambi, M N, and Wafula, B M. 1992. The impact of climatic variability on cropping research in semi-arid Kenya between 1955 and 1985, in Probert, M E (Ed), A search for strategies for sustainable dryland cropping in semi-arid Eastern Kenya, Proceedings of a symposium held in Nairobi, Kenya, 10– 11 December 1990. ACIAR Proceedings No. 41, Canberra.
- Keating, B A, Wafula, B M, Watiki, J M, and Karanja, D R. 1994. Dealing with climatic risk in agricultural research: a case study modelling maize in semi-arid Kenya, in Craswell E. T. and Simpson, J. (Eds), Soil fertility and climatic constraints in dryland agriculture, Proceedings of ACIAR/SACCAR Workshop held at Harare, Zimbabwe, 30 August–1 September 1993, ACIAR Proceedings 54, Canberra.
- Kiome, R M, and Stocking, M A. 1993. Soil and water conservation in semi-arid Kenya. Bulletin 61, National Resources Institute, Overseas Development Administration, Chatham, United Kingdom.
- Lee, Brian. 1993. Escaping from hunger: research to help farmers in sSemi-arid Kenya to grow enough food. ACIAR, Canberra. 52 pp.
- McCown, R L, Jones, R K, and Simpson, J R. 1993. The improvement of dryland crop and forage production in the semi-arid tropics, Termination Report, Project No. 8735, January 1988– September 1993.
- McCown, R L, and Keating, B A. 1992. Looking forward: finding a path for sustainable farm development, in Probert, M E (Ed), A search for strategies for sustainable dryland cropping in semi-arid Eastern Kenya, Proceedings of a symposium held in Nairobi, Kenya, 10–11 December 1990. ACIAR Proceedings No. 41, Canberra.

- McCown, R. L., Thiagalingam, K., Price, T., Carberry, P. S., Jones, R. K., Dagliesh, N. P., 1993. A legume ley system in Australia's semi-arid tropics. Proceedings of the XVII International Grassland Congress 1993, pp. 2206–2208.
- McCown, R L, Wafula, B M, Mohammed, L, Ryan, J G, and Hargreaves, J N G. 1990. Assessing the value of a seasonal rainfall predictor to agronomic decisions: the case of response farming in Kenya, in Muchow, R C, and Bellamy, J A. (Eds). Climatic risk in crop production: models and management for the semiarid tropics and subtropics, Proceedings of the International Symposium on climatic risk in crop production: models and management for the semi-arid tropics and subtropics held in Brisbane, Australia, 2–6 July 1990, CAB International, U.K.
- Muchera, F N. 1975. Soils of Kampi ya Mawe Agricultural Experimentation substation, Ministry of Agriculture National Agricultural Laboratory, Kenya Soil Survey Report No. D1, Republic of Kenya.
- Muhammad, L W, and Parton, K A. 1992. Smallholder farming in semi-arid eastern Kenya—basic issues relating to the modelling of adoption, in Probert, M E (Ed), A search for strategies for sustainable dryland cropping in semi-arid Eastern Kenya, Proceedings of a symposium held in Nairobi, Kenya, 10– 11 December 1990. ACIAR Proceedings No. 41, Canberra. pp. 119–123.
- Ockwell, A P, Muhammad, L, Nguluu, S., Parton, K A, Jones, R A, and McCown, R L. 1991. Characteristics of improved technologies that affect their adoption in the semi-arid tropics of eastern Kenya. Journal for Farming Systems Research-Extension, 2, 29–46.
- Okwach, G E, Williams, J, and Wambua, J. 1992. Assessment and alleviation of the impact of runoff and erosion on crop production, in Probert, M E (Ed), A search for strategies for sustainable dryland cropping in semi-arid Eastern Kenya, Proceedings of a symposium held in Nairobi, Kenya, 10–11 December 1990. ACIAR Proceedings No. 41, Canberra.
- Price, T., O'Gara, F., Smith, S., Pitkkethley, R., and Hausler, P., 1996. Commercial experience in developing ley farming systems for Northern Australia. Draft. Unpublished.
- Probert, M E. (Ed.). 1992. A search for strategies for sustainable dryland cropping in semi-arid Eastern Kenya. Proceedings of a symposium held in Nairobi, Kenya, 10–11 December 1990. ACIAR Proceedings No. 41, Canberra.
- Probert, M E, Keating, B A, Larkens, A G, and Siambi, M N. Undated, Regional assessment of strategies for maize production in semi-arid eastern Kenya, CSIRO Division of Tropical Crops and Pastures Technical Memorandum, Brisbane, Australia.
- Probert, M E, Okalebo, J R, Simpson, J R, and Jones, R K. 1992. The role of boma manure for improving soil fertility, in Probert, M E (Ed), A search for strategies for sustainable dryland cropping in semi-arid Eastern Kenya, Proceedings of a symposium held in Nairobi, Kenya, 10–11 December 1990. ACIAR Proceedings No. 41, Canberra. pp. 63–70.
- Rao, D S P. 1993. Intercountry comparisons of agricultural output and productivity, FAO Economic and Social Development Paper 112, FAO, Rome, 1993.

- Rukandema, M, Mavua, J K, and Audi, P O. 1981. The farming systems of lowland Machakos District, Kenya. A report on farm survey results from the Mwala location. GK/FAO/UNDP Dryland Farming Research and Development Project, Technical Report No. 1, Machakos, Kenya.
- Simiyu, S C, Gichangi, E M, Simpson, J R. et al. 1992. Rehabilitation of degraded grazing lands using the Katumani Pitting technique, in Probert, M E (Ed), A search for strategies for sustainable dryland cropping in semi-arid Eastern Kenya, Proceedings of a symposium held in Nairobi, Kenya, 10–11 December 1990. ACIAR Proceedings No. 41, Canberra. pp. 83–87.

Simpson, J R, Karanja, D R, Ikombo, B M, and Keating, B A. 1992. Effects of legumes in a cropping rotation on an infertile soil in Machakos District, Kenya, in Probert, M E (Ed), A search for strategies for sustainable dryland cropping in semi-arid Eastern Kenya, Proceedings of a symposium held in Nairobi, Kenya, 10–11 December 1990. ACIAR Proceedings No. 41, Canberra. pp. 44–49.

- Stewart, J I, and Faught, W A. 1984. Response farming of maize and beans at Katumani. East African Agricultural and Forestry Journal, 44, 29–51
- Stewart, J I. and Kashasha, D A R. 1984. Rainfall criteria to enable response farming. East African Agricultural and Forestry Journal, 44, 58–79.
- Thiagalingam, K., Stuart, J., McNamara, T., and Price, T. 1993. Nitrogen nutrition of no-till grain sorghum following Centrosema pascuorum cv Cavalcade pastures, in Barrow, N J. (Ed.), Plant nutrition—from genetic engineering to field practice, pp. 563–566.
- Wafula, B. M., McCown, R. L. and Keating, B. A. 1992. Prospects for improving maize productivity through response farming, in Probert, M E (Ed), A search for strategies for sustainable dryland cropping in semi–arid Eastern Kenya, Proceedings of a symposium held in Nairobi, Kenya, 10–11 December 1990. ACIAR Proceedings No. 41, Canberra. pp. 101–107.

#### APPENDIX A ACIAR PROJECT 8326 AND 8735 IMPACT ON KNOWLED GE OF DRYLAND CROP AND FORAGE PRODUCTION IN THE SEMIARID TROPICS

1984. Major Agricultural Problems and Research Priorities in the Eastern-Africa Region: Proceedings of the Eastern Africa-ACIAR Consultation on Agricultural Research, Nairobi, Kenya 19–22 July 1983. National Council for Science and Technology, Kenya and ACIAR. 241 pp.

#### 8326 and 8735

- Carberry, P S, McCown, R L, Dimes, J P et al. 1992. Model development in northern Australia and relevance to Kenya, in Probert, M E (Ed), A search for strategies for sustainable dryland cropping in semi-arid Eastern Kenya, Proceedings of a symposium held in Nairobi, Kenya, 10–11 December 1990. ACIAR Proceedings No. 41, Canberra.pp. 3441.
- Carberry, P S and Abrecht, D G. 1991. Tailoring crop models to the semi-arid tropics, in Muchow, R C and Bellamy, J A (Eds), Climatic Risk in Crop Production: Models and Management for the Semiarid Tropics and Subtropics. CAB International, 157–182.
- Carberry, Peter S. Recent developments in systems modelling, in Craswell, E T and Simpson, J (Eds), Soil Fertility and Climatic Constraints in Dryland Agriculture. ACIAR Proceedings, 54 (in press).
- Carberry, P S, Keating, B A and McCown, R L. 1992. Competition between a crop and undersown pasture in a water-limited environment—a simulation study, in Proceedings of the 6th Australian Agronomy Conference, February 1992, Armidale, NSW. Australian Society of Agronomy, Parkville, Victoria, 206– 209.
- Carberry, P S and Campbell, L C. 1989. Temperature parameters useful for modelling the germination and emergence of pearl millet. **Crop Science**, 29 (1), 220–223.
- Craswell, E T and Simpson, J (Eds), Soil Fertility and Climatic Constraints in Dryland Agriculture. Proceedings of ACIAR/SACCAR Workshop held at Harare, Zimbabwe, 30 August–1 September 1993. ACIAR Proceedings, 54 (in press).
- Itabari, J K, Gregory, P J and Jones, R K. 1993. Effects of temperature, soil water status and depth of planting on germination and emergence of maize (*Zea mays*) adapted to semi-arid eastern Kenya. Experimental Agriculture, 29, 351–364.
- Jones, R K. Linkages between Australia and Africa in agricultural research for the semi-arid tropics, in Craswell, E T. and Simpson, J (Eds), Soil Fertility and Climatic Constraints in Dryland Agriculture. ACIAR Proceedings, 54 (in press).
- Keating, B A, Siambi, M N and Wafula, B M. 1992. The impact of climatic variability on cropping research in semi-arid Kenya between 1955 and 1985, in Probert, M E (Ed), A search for strategies for sustainable dryland cropping in semi-arid Eastern Kenya, Proceedings of a symposium held in Nairobi, Kenya, 10–11 December 1990. ACIAR Proceedings No. 41, Canberra. pp. 16–25.

- Keating, B A, Wafula, B M and Watiki, J M. 1992. Development of a modelling capability for maize in semiarid Eastern Kenya, in Probert, M E (Ed), A search for strategies for sustainable dryland cropping in semiarid Eastern Kenya, Proceedings of a symposium held in Nairobi, Kenya, 10–11 December 1990. ACIAR Proceedings No. 41, Canberra. pp. 26–33.
- Keating, B A, Wafula, B M and Watiki, J M. 1992. Exploring strategies for increased productivity—the case for maize in semi-arid Eastern Kenya, in Probert, M E (Ed), A search for strategies for sustainable dryland cropping in semi-arid Eastern Kenya, Proceedings of a symposium held in Nairobi, Kenya, 10–11 December 1990. ACIAR Proceedings No. 41, Canberra. pp. 90–99.
- Keating, B A. 1989. Research on maize in semi-arid Kenya—the role of simulation models, in Proceedings of a Water Conservation Workshop, Laikipia Research Programme, Nanyuki, Kenya, August 1989. pp. 57–75.
- Keating, B A and Wafula, B M. 1992. Modelling the fully expanded area of maize leaves. Field Crops Research, 29, 163–176.
- Keating, B A, Godwin, D C and Watiki, J M. 1991. Optimising nitrogen inputs in response to climatic risk, in Muchow, R C and Bellamy, J A (Eds), Climatic Risk in Crop Production: Models and Management for the Semi-arid Tropics and Subtropics. CAB International, pp. 329–358.
- Keating, B A, McCown, R L and Wafula, B M. 1992. Adjustment of nitrogen inputs in response to a seasonal forecast in a region of high climatic risk, in Penning de Vries, F W T and Teng, P S (Eds), Systems Approaches to Agricultural Development. Kluwer, Dordrecht, Netherlands, pp. 233–252.
- Keating, B A, Wafula, B M and McCown, R L. 1990. Simulation of plant density effects on maize yields as influenced by water and nitrogen limitations, in Sinha, S K (Ed.), Proceedings of the International Conference on Plant Physiology, February 1988, New Delhi. Society for Plant Physiology and Biotechnology, New Delhi. pp. 548–559.
- Keating, B A, Wafula, B M, Watiki, J M. et al. 1992. Prospects for more productive or less risky maize production in semi-arid eastern Kenya—a modelling analysis, in Kronen, M. (Ed.), Proceedings of the 2nd Annual Conference on Soil and Water Management, Mbanane, Swaziland. 8–29.
- Keating, B A and Craswell, E T. 1990. Beating the climatic odds. **Partners in Research for Development** (ACIAR), 3, 12–15.
- Keating, B A, Wafula, B M, Poulton, P L. et al. 1993. CMKEN: CERES-Maize adapted for the semi-arid tropics of eastern Kenya. Reference manual. CSIRO Division of Tropical Crops and Pastures. Brisbane, Queensland.
- McCown, R L and Dimes, J P. 1990. CERES-Maize: description, assessment, and limitations for studies of long-term nitrogen fertilization, in Vallis, I and Thomas, G A (Eds), Long-term Nitrogen Fertilization of Crops: Proceedings of a CSIRO/QDPI Workshop held 7–8 February 1989, Toowoomba, Queensland. Queensland Department of Primary Industries, Brisbane. pp. 85–93.
- Keating, B A and Craswell E T. 1990. Beating the climatic odds. In Partners in Research for Development No. 3, pp 12–15 (ACIAR).

- Keating, B A Karanja, D R and Carberry, P S. 1992. Assessing the risks to crop production—maize and sorghum in semi-arid Kenya. Abstracts of 1st International Crop Science Congress, Ames, Iowa, USA, July 1992.
- Keating, B A and Wafula, B M. 1990. Optimum flowering time for maize in semi-arid Kenya, in poster papers for the International Symposium on Climatic Risk in Crop Production, Brisbane, July 1990, pp. 108–109.
- Keating, B A, Wafula, B M, Poulton, P L and Hargreaves, J N G. 1993. CMKEN: CERES–Maize adapted for the semi-arid tropics of eastern Kenya. Reference manual. CSIRO Division of Tropical Crops and Pastures.
- Keating, B A, Wafula, B M, Watiki, J M et al. Dealing with climatic risk in agricultural research—a case study modelling maize in semi-arid Kenya, in Craswell, E T and Simpson, J (Eds), Soil Fertility and Climatic Constraints in Dryland Agriculture. ACIAR Proceedings, 54 (in press).
- Keating, B A, Wafula, B M and McCown, R L. 1988. Simulation of plant density effects on maize yield as influenced by water and nitrogen limitations, in Proceedings of the International Congress of Plant Physiology, February 1988, New Delhi, India. 548-559.
- Lee, Brian. 1993. Escaping from Hunger: Research to Help Farmers in Semi-arid Kenya to Grow Enough Food. ACIAR, Canberra. 52 pp.
- Lenga, F K and Keating, B A. 1991. Use of thermal time to predict phenology of Kenya maize germplasm. **East African Agricultural and Forestry Journal**, 55, 1-3-123.
- Leslie, J K and McCown, R L. 1988. Soils and their management for dryland crop production in the semi-arid tropics and subtropics of Australia, in Loveday, J. (Ed.), Proceedings of the National Soils Conference, Canberra.
- McCown, R L and Jones, R K. 1992. Agriculture of semi-arid Eastern Kenya: Problems and possibilities, in Probert, M E (Ed), A search for strategies for sustainable dryland cropping in semi-arid Eastern Kenya, Proceedings of a symposium held in Nairobi, Kenya, 10–11 December 1990. ACIAR Proceedings No. 41, Canberra. pp. 8-14.
- McCown, R L and Keating, B A. 1992. Looking forward: finding a path for sustainable farm development, in Probert, M E (Ed), A search for strategies for sustainable dryland cropping in semi-arid Eastern Kenya, Proceedings of a symposium held in Nairobi, Kenya, 10–11 December 1990. ACIAR Proceedings No. 41, Canberra. pp. 126–132.
- McCown, R L, Keating, B A, Probert, M E et al. 1992. Strategies for sustainable crop production in semi-arid Africa. **Outlook on Agriculture**, 21, 21–31.
- McCown, R L, Cogle, A L, Ockwell, A P et al. 1988. Nitrogen supply to cereals in legume ley systems under pressure, in Wilson, J R (Ed.), Symposium on Advances in Nitrogen Cycling in Agricultural Ecosystems. Cab International, pp. 292–314.

- McCown, R L, Wafula, B M, Mohammed, L. et al. 1991. Assessing the value of a seasonal rainfall predictor to agronomic decisions: the case of response farming in Kenya, in Muchow, R C and Bellamy, J A (Eds), Climatic Risk in Crop Production: Models and Management for the Semi-arid Tropics and Subtropics. CAB International, pp. 383–409.
- McCown, R L and Cox, P G. Agricultural systems research in Africa and Australia: some recent developments in methodology, in Craswell, E T and Simpson, J (Eds), Soil Fertility and Climatic Constraints in Dryland Agriculture. ACIAR Proceedings, 54 (in press).
- Muhammad, L W and Parton, K A. 1992. Smallholder farming in semi-arid eastern Kenya—basic issues relating to the modelling of adoption, in Probert, M E (Ed), A search for strategies for sustainable dryland cropping in semi-arid Eastern Kenya, Proceedings of a symposium held in Nairobi, Kenya, 10–11 December 1990. ACIAR Proceedings No. 41, Canberra. pp. 119–123.
- Okalebo, J R, Simpson, J R and Probert, M E. 1992. Phosphorus status of cropland soils in the semi-arid areas of Machakos and Kitui Districts, Kenya, in Probert, M E (Ed), A search for strategies for sustainable dryland cropping in semi-arid Eastern Kenya, Proceedings of a symposium held in Nairobi, Kenya, 10–11 December 1990. ACIAR Proceedings No. 41, Canberra. pp. 50–54.
- Okalebo, J R, Simpson, J R, Keating, B A. et al. 1989. The distribution of available phosphorus and the effect of phosphate fertilizer on crop production in soils of semi-arid Machakos District, Kenya. Paper presented at the 9th Annual Soil Science Society of East Africa Workshop, Ksumu, Kenya, August 1989.
- Okalebo, J R, Probert, M E, Lekasi, J K and Kilewe, A M. 1993. How can the declining fertility of the croplands of semi-arid Kenya be overcome? in Dumanski, J (Ed.), International Workshop on Sustainable Land Management for the 21st Century, University of Lethbridge, Alberta, Canada, June 1993. Agricultural Institute of Canada, Ottawa.
- Okwach, G E, Williams, J and Wambua, J. 1992. Assessment and alleviation of the impact of runoff and erosion on crop production, in Probert, M E (Ed), A search for strategies for sustainable dryland cropping in semi-arid Eastern Kenya, Proceedings of a symposium held in Nairobi, Kenya, 10–11 December 1990. ACIAR Proceedings No. 41, Canberra. pp. 72–82.
- Ockwell, A P, Muhammad, L, Nguluu, S et al. 1991. Characteristics of improved technologies that affect their adoption in the semi-arid tropics of eastern Kenya. Journal for Farming Systems Research-Extension, 2, 29–46.
- Parton, K A. 1992. Socioeconomic modelling of decision making with respect to choice of technology by resource-poor farmers, in Probert, M E (Ed), A search for strategies for sustainable dryland cropping in semi-arid Eastern Kenya, Proceedings of a symposium held in Nairobi, Kenya, 10–11 December 1990. ACIAR Proceedings No. 41, Canberra. pp. 110–118.
- Probert, M E and Okalebo, J R. 1992. Effects of phosphorus on the growth and development of maize, in Probert, M E (Ed), A search for strategies for sustainable dryland cropping in semi-arid Eastern Kenya, Proceedings of a symposium held in Nairobi, Kenya, 10–11 December 1990. ACIAR Proceedings No. 41, Canberra. pp. 55–62.

- Probert, M E, Okalebo, J R, Simpson, J R and Jones, R K. 1992. The role of boma manure for improving soil fertility, in Probert, M E (Ed), A search for strategies for sustainable dryland cropping in semi-arid Eastern Kenya, Proceedings of a symposium held in Nairobi, Kenya, 10–11 December 1990. ACIAR Proceedings No. 41, Canberra. pp. 63–70.
- Probert, M E, Keating, B A, Siambi, M N et al. Management of soil fertility in climatically risky environments, in Craswell, E T and Simpson, J (Eds), Soil Fertility and Climatic Constraints in Dryland Agriculture. ACIAR Proceedings, 54 (in press).
- Probert, M E (Ed.), 1992. A search for strategies for sustainable dryland cropping in semi-arid Eastern Kenya, Proceedings of a symposium held in Nairobi, Kenya, 10–11 December 1990. ACIAR Proceedings No. 41, Canberra. 134 p.
- Saka Nuru and Ryan, J G. (Eds), 1985 Proceedings of the Nigeria-Australia Seminar on Collaborative Agricultural Research, held at Shika, Nigeria 14–15 November 1983 Federal Ministry of Education, Science and Technology, Nigeria; National Animal Production Research Institute, Nigeria; Institute of Agricultural Research, Nigeria and ACIAR ACIAR Proceedings, 4 145 pp
- Simiyu, S C. Gichangi, E M, Simpson, J R et al. 1992. Rehabilitation of degraded grazing lands using the Katumani Pitting technique, in Probert, M E (Ed), A search for strategies for sustainable dryland cropping in semi-arid Eastern Kenya, Proceedings of a symposium held in Nairobi, Kenya, 10–11 December 1990. ACIAR Proceedings No. 41, Canberra. pp. 83–87.
- Simpson, J R, Karanja, D R, Ikombo, B M and Keating, B A. 1992. Effects of legumes in a cropping rotation on an infertile soil in Machakos District, Kenya, in Probert, M E (Ed), A search for strategies for sustainable dryland cropping in semi-arid Eastern Kenya, Proceedings of a symposium held in Nairobi, Kenya, 10–11 December 1990. ACIAR Proceedings No. 41, Canberra. pp. 44–49.
- Wafula, B M, McCown, R L and Keating, B A. 1992. Prospects for improving maize productivity through response farming, in Probert, M E (Ed), A search for strategies for sustainable dryland cropping in semi-arid Eastern Kenya, Proceedings of a symposium held in Nairobi, Kenya, 10–11 December 1990. ACIAR Proceedings No. 41, Canberra. pp. 101–107.
- Wall, B H and McCown, R L. 1989. Designing roof catchment water supply systems using budgeting methods. Water Resouces Development, 5(1).
- Williams, J, McCown, R L Bristow, K L et al. 1987. Analysis and interpretation of ponded infiltration in the comparison of tillage systems in the semi-arid tropics, in Proceedings of the Workshop on Effects of Management Practices on Soil Physical Properties. QDPI Conference and Workshop Series QC87006.

#### PAPERS IN THE ECONOMIC EVALUATION UNIT WORKING PAPER SERIES

- Fearn, M, Davis, J S and Ringrose-Voase, A. 1994. Project Development Assessment: Management of Clay Soils for Lowland Rice-Based Cropping Systems: Project 8938. Economic Evaluation Unit Working Paper No. 1, ACIAR, Canberra.
- Fearn, M, Mather, P, Macaranas, J and Capra, M. 1994. Project Development Assessment: Genetic Identification and Stock Improvement of Tilapia in Malaysia and Fiji: Project 9206. Economic Evaluation Unit Working Paper No. 2, ACIAR, Canberra.
- Davis, J S. 1994. Disaggregation rather than Mathematical Manipulation for Incorporating Research Impacts on Supply. Economic Evaluation Unit Working Paper No. 3, ACIAR, Canberra.

Davis, J S. 1994. A Model for Evaluation of Waste Reducing Postharvest Research. Economic Evaluation Unit Working Paper No. 4, ACIAR, Canberra.

- Fearn, M. 1994. Project Development Assessment: Mineral Elements Limiting Sheep Production in China: Project 8911. Economic Evaluation Unit Working Paper No. 5, ACIAR, Canberra.
- Fearn, M, Smith, B and Davis, J. 1994. Project Development Assessment: Pacific Island Pearl Oyster Resource Development: Project 9131. Economic Evaluation Unit Working Paper No. 6, ACIAR, Canberra.
- Davis, J S. 1994. Some Economic Aspects for Considering Future Directions for Tropical Forage Research. Economic Evaluation Unit Working Paper No. 7, ACIAR, Canberra.
- Davis, J S and Lubulwa, A S G. 1994. Evaluation of Postharvest Research: Results for an Application to Tropical Fruit Research Projects and some further Methodological Issues. Economic Evaluation Unit Working Paper No. 8, ACIAR, Canberra.
- Lubulwa, A S G and Davis, J S. 1994. An Economic Evaluation of Postharvest Tropical Fruit Research: Some Preliminary Results. Economic Evaluation Unit Working Paper No. 9, ACIAR, Canberra.
- Lubulwa, A S G and Davis, J S. 1994. Estimating the Social Costs of the Impacts of Fungi and Aflatoxins. Economic Evaluation Unit Working Paper No. 10, ACIAR, Canberra.
- Davis, J S and Lubulwa, A S G. 1994. An Overview of ACIAR's Economic Assessments of the Postharvest Program Projects. Economic Evaluation Unit Working Paper No. 11, ACIAR, Canberra.
- Davis, J S and Lubulwa, A S G. 1994. Collaboration Between ACIAR and Other Research Institutions in Research Evaluation: Experience in the Asian, Pacific and African Regions. Economic Evaluation Unit Working Paper No. 12, ACIAR, Canberra.

- Lubulwa, A S G and Davis, J S. 1994. Inclusion of Environmental and Human Health Impacts in Agricultural Research Evaluation: Review and Some Recent Evaluations. Economic Evaluation Unit Working Paper No. 13, ACIAR, Canberra.
- Lubulwa, A S G, Arifin, M S and Davis, J S. 1994. Project Development Assessment: The Application of Plant Tissue Culture Techniques to the Propagation and Breeding of Tea in Indonesia. Economic Evaluation Unit Working Paper No. 14, ACIAR, Canberra.
- Davis, J S and Lubulwa, A S G. 1995. An Overview of ACIAR's Economic Evaluation Activities with an Animal Sciences Program Focus Economic. Evaluation Unit Working Paper No. 15, ACIAR, Canberra.
- Lubulwa, A S G, Desmarchelier, J and Davis, J S. 1995. Incorporating atmospheric environmental degradation in research evaluation of options for the replacement of methyl bromide: A project development assessment of ACIAR project PN 9406. Economic Evaluation Unit Working Paper No. 16, ACIAR, Canberra.
- Davis, J S and Lubulwa, A S G. 1995. Integration Of Research Evaluation Analysis Into Research Institution Decision-Making: An Overview of Progress at ACIAR. Economic Evaluation Unit Working Paper No. 17, ACIAR, Canberra.
- Davis, J S and Lubulwa, A S G. 1995. An Overview Of ACIAR's Economic Evaluation Activities With A Forestry Program Focus. Economic Evaluation Unit Working Paper No 18, ACIAR, Canberra.
- Lubulwa, A S G, Craswell, Eric, Willett, Ian and Davis, J S. 1995. Dry land farming in the semi-arid tropics of Kenya: ACIAR project experience. Economic Evaluation Unit Working Paper No. 19, ACIAR, Canberra.